# Czech University of Life Sciences Prague Faculty of Economics and Management Department of Management



# **Master Thesis**

Fast-Moving Consumer Goods Management
(A study of the optimization of logistic cross-docking methods in operational efficiency for FMCG sector)

# **Author of the thesis**

Mgr. Neha Ravindra Bhatt, LLM

©2024 (CZU Prague)

# CZECH UNIVERSITY OF LIFE SCIENCES PRAGUE

Faculty of Economics and Management

# **DIPLOMA THESIS ASSIGNMENT**

Mgr. Neha Ravindra Bhatt, LLM

**Economics and Management** 

Thesis title

**Fast-Moving Consumer Goods Management** 

# **Objectives of thesis**

The diploma thesis aims to apply selected methods of logistics management to the implementation and criteria optimization of fast-moving goods.

# Methodology

The theoretical part of the thesis will be processed in the form of literary research to create an overview of the current state of knowledge in logistics management. Scholarly research will be a theoretical basis for the subsequent application part of the thesis, which will use adequate methods for optimizing logistics processes in fast-moving goods.

#### The proposed extent of the thesis

60-80 pages

#### **Keywords**

logistics, optimization, distribution, inventory turnover, contribution margins, shelf life

#### **Recommended information sources**

- ANDELKOVIC, A.; RADOSAVLJEV, M. The length of the distribution channel as a factor of its efficiency. Strateg. Manag. 2020, 25, 9–17. [Google Scholar] [CrossRef]
- BHATTACHARJEE, Deb; NARASIMHAMURTI, Vadhi; DESAI, Chaitanaya; VAZQUEZ, Guillermo B.; WALSH, Tom. Logistics with SAP S/4HANA: an introduction. Boston, MA: Rheinwerk Publishing, 2019. ISBN 9781493217816.
- BOZARTH, Cecil C.; HANDFIELD, Robert B. *Introduction to operations and supply chain management*. New Jersey: Pearson Prentice Hall, 2008. ISBN 9780131791039.
- BURRITT, Roger L. *Environmental management accounting and supply chain management.* Berlin: Springer, 2011. ISBN 9400713894.
- DAGANZO, Carlos. *Logistics systems analysis*. Berlin; New York: Springer, 2005. ISBN 3540239146. HUGOS, Michael H. *Essentials of supply chain management*. Hoboken, New Jersey: Wiley, 2018. ISBN 9781119461104.
- CHOPRA, Sunil; MEINDL, Peter. *Supply chain management : strategy, planning, and operation.* Boston: Pearson, 2016. ISBN 9780133800203.
- KONCAR J, GRUBOR A. Setbacks to IoT Implementation in the Function of FMCG Supply Chain Sustainability during COVID-19 Pandemic. Sustainability. 2020; 12(18):7391. https://doi.org/10.3390/su12187391
- MCKINNON, Alan C. *Green logistics : improving the environmental sustainability of logistics.* London; Philadelphia: Kogan Page, 2010. ISBN 9780749456788.
- SCHÖNSLEBEN, Paul. Integral logistics management. London: St. Lucie Press, 2004. ISBN 1-57444-355-0.

#### **Expected date of thesis defence**

2022/23 SS - FEM

#### The Diploma Thesis Supervisor

doc. Ing. Tomáš Macák, Ph.D.

# **Supervising department**

Department of Management

Electronic approval: 3. 6. 2022

prof. Ing. Ivana Tichá, Ph.D.

Head of department

Electronic approval: 27. 10. 2022

doc. Ing. Tomáš Šubrt, Ph.D.

Dean

Prague on 26. 11. 2023

# **Declaration**

I declare that I have worked on my master's thesis titled "Fast-Moving Consumer Goods Management- A study of the optimization of logistic cross-docking methods in operational efficiency for FMCG sector" by myself and I have used only the sources mentioned at the end of the thesis. As the author of the master thesis, I declare that the thesis does not break any copyrights.

In Prague on 26<sup>th</sup> November 2023

# Acknowledgement

I would like to thank my supervisor doc. Ing. Tomáš Macák, Ph.D. and my parents for their advice and support during my work on this thesis.

Fast-Moving Consumer Goods Management

(A study of the optimization of logistic cross-docking methods in operational efficiency for FMCG sector)

Abstract

This research investigated the enhancement of logistic Cross-Docking strategies in

improving operational efficiency within the FMCG sector. A total of 196 participants from

various levels of employment, including senior, junior, and management staff, were

involved in the study. Descriptive Statistics, Ordinary Least Square, and Pearson Moment

correlation techniques were utilized for analysis. The results demonstrated a significant and

positive impact of logistic Cross-Docking methods on operational efficiency. Additionally,

a noteworthy positive relationship was identified between logistic direct-to-line methods

and operational efficiency, as well as between logistic direct-to-customer methods and

operational efficiency. Based on the findings, it is recommended that companies promote

the adoption of contemporary logistics techniques, encompassing transportation, inventory,

and warehousing, while also implementing up-to-date inventory management systems to

mitigate issues associated with excessive stockpiling and stock outs during production.

Keywords: Logistics, Supply Chain Management, Cross-Docking Method, Operational

Efficiency, Direct-to-line Method, Direct-to-Customer Method, FMCG Sector

# Správa rychloobrátkového spotřebního zboží

(Studie optimalizace metod logistického cross-dockingu v provozní efektivitě pro sektor FMCG)

#### **Abstrakt**

Tento výzkum zkoumal vylepšení logistických strategií Cross-Docking při zlepšování provozní efektivity v sektoru FMCG. Do studie bylo zapojeno celkem 196 účastníků z různých úrovní zaměstnání, včetně seniorních, juniorských a řídících pracovníků. Pro analýzu byly použity korelační techniky deskriptivní statistiky, obyčejný nejmenší čtverec a Pearsonův moment. Výsledky prokázaly významný a pozitivní dopad logistických metod Cross-Docking na provozní efektivitu. Kromě toho byl identifikován pozoruhodný pozitivní vztah mezi logistickými metodami přímého napojení na linku a provozní efektivitou, jakož i mezi logistickými metodami přímého přístupu k zákazníkovi a provozní efektivitou. Na základě zjištěných skutečností se doporučuje, aby společnosti podporovaly osvojení současných logistických technik zahrnujících dopravu, zásoby a skladování a zároveň zaváděly aktuální systémy řízení zásob ke zmírnění problémů spojených s nadměrným hromaděním zásob a nedostatkem zásob během výroby.

#### Klíčová slova:

Logistika, Supply Chain Management, Cross-Docking Method, Operační efektivita, Direct-to-line Method, Direct-to-Customer Method, FMCG sektor

# **Table of content**

| 1. Intr | roduction                     | 1  |
|---------|-------------------------------|----|
| 2. Obj  | jectives and Methodology      | 5  |
| 2.1     | Objectives                    |    |
| 2.2     | Hypothesis                    | 5  |
| 2.3     | Methodology                   | 5  |
| 3. Lite | erature Review                | 7  |
| 3.1     | Logistic Management           | 7  |
| 3.2     | Cross-Docking                 | 11 |
| 3.3     | Operational Efficiency        | 15 |
| 3.4     | Inventory Management          | 19 |
| 3.5     | Indian FMCG Sector            | 24 |
| 3.6     | Green Supply Chain Management | 28 |
| 3.7     | Case Study                    | 32 |
| 4. Pra  | nctical Part                  | 38 |
| 4.1     | Demographic Analysis          | 38 |
| 4.2     | Descriptive Analysis          | 42 |
| 4.3     | Hypothesis Analysis           | 49 |
| 5. Res  | sults and Discussion          | 53 |
| 5.1     | Key Findings                  | 53 |
| 5.2     | Recommendations               | 55 |
| 5.3     | Major Contributions           | 55 |
| 5.4     | Future Scope                  | 56 |
| 6. Con  | nclusion                      | 57 |
| 7. Ref  | ferences                      | 60 |
| List of | f Tables & Graphs             | 73 |
| List    | of Tables                     | 73 |
| List    | of Graphs                     | 73 |
| Annen   | ndix                          | 74 |

# 1. Introduction

The significance of the global supply chain has greatly influenced the role of logistics services within the manufacturing sector, both in terms of size and boundaries, in recent years. These services encompass the management of logistics, delivery planning, warehousing for goods and services, value conformance, transportation, as well as import and export compliance. Moreover, they facilitate order reception from customers and the creation of invoices upon product purchase.

As a result, high-quality logistics services offer additional benefits that give the manufacturer a competitive edge by ensuring product availability. The primary objective of an organization's research unit is to adapt the logistics management model based on various factors. It is crucial to prevent the wastage of material resources, time, and energy. Successful logistics supervision and management do not depend on company size but rather on the implementation of cost-effective and relevant processes. Therefore, organizations should prioritize logistics management in areas that positively impact Cross-Docking activities.

Logistics pertains to the comprehensive management of resource collection, storage, and transportation to their final destinations. Logistics management involves identifying and assessing the productivity and accessibility of potential wholesalers and suppliers. Cross-Docking is typically an integral part of organizational activities. Logistics management functions encompass customer service, production planning and scheduling, packaging, sourcing and procurement, and assembly.

Logistics plays a crucial role within organizations, particularly in the manufacturing sector where goods need to be transported from production centers to various locations. Companies must recognize the strategic value of logistics to effectively compete, embrace new technologies, and adopt innovative approaches. Implementing best practices from strategic logistics companies can enhance operational efficiency, foster customer loyalty, and boost productivity.

The emergence of technology and globalization has presented numerous challenges and opportunities in the business world, which the manufacturing sector needs to address and master. Effective logistics in the sector offers the opportunity to generate sustainable benefits in the provision of goods and services. The concept of logistic Cross-Docking management involves evaluating the planning, execution, and control of material and finished product transportation from manufacturing centers to end consumers.

The sequence of interrelated activities commences with a customer's order, which remains unfinished until the merchandise reaches the hands of the respective customers. However, to ensure the successful delivery of goods to end-users, a network must be established among various parties, including small-scale buyers, dealers, suppliers, producers, and raw material providers. Therefore, it is imperative for the sector to strive towards manufacturers supplying the appropriate products to the correct locations in order to maximize profitability.

Presently, the FMCG sector is one of the companies engaged in logistical Cross-Docking practices. This is due to the growing demand for FMCG products from governmental bodies, businesses, and individuals. The means by which products reach end-users hold significant importance after production, necessitating the establishment of efficient logistics for the seamless distribution of finished goods to areas where they are needed. FMCG is commonly defined as a hydraulic binder hardened through water application. It can be theoretically described as a material that exhibits adhesive and cohesive properties, enabling the bonding of mineral fragments into a complete, compact structure. Practically, it serves as an indispensable necessity with no viable alternatives.

In recent times, the FMCG companies in India have experienced remarkable growth. With a population exceeding 200 million people and an annual growth rate of approximately 4 percent, both FMCG production and consumption are expected to rise in the coming years. However, the government remains the largest consumer, accounting for an estimated 50 percent of total consumption. The government's consistent patronage through the pace of road and bridge repairs, as well as social infrastructure renovations, widens the existing demand-supply gap.

The Indian FMCG sector possesses the capacity to make significant contributions to the broader economy. Additionally, being labour-intensive, it serves as a major employer for both skilled and unskilled workers. The sector also contributes substantially to the country's Gross Domestic Product (GDP) and attracts Foreign Direct Investment. Through the construction, maintenance, and reconstruction of major highways, bridges,

networks, and public infrastructures, the FMCG sector plays a vital role in overall economic growth and social welfare. Hence, it is necessary to examine logistical Cross-Docking practices in the FMCG sector in India, considering it is the largest sector in the country.

Given the current global climate, where the demand for FMCG products is on the rise worldwide, manufacturing companies are expected to deliver their final products effectively and efficiently to end consumers. Furthermore, providing these goods at a lower cost becomes crucial. Consequently, companies now look beyond their comparative cost advantage to adapt to the high demand rate for FMCG products and market instability. Attention is now placed on promptly responding to customer needs, ensuring product quality, and emphasizing flexibility.

Firms are also undergoing transformations by establishing strong links between suppliers and customers to facilitate the smooth flow of raw materials and final goods. Today, organizational success is not measured by individual transactions alone, but rather by competition within a network of firms operating within the supply value chain. This necessitates the implementation of various aspects of logistics, including Cross-Docking, to ensure the effective and efficient provision of goods and services.

Operational efficiency refers to the capability of an organization or system to achieve maximum output with minimal input, thereby optimizing resource utilization and reducing waste. It involves streamlining processes, minimizing unnecessary steps, and enhancing overall productivity. By identifying and addressing inefficiencies, operational efficiency aims to improve the quality, speed, and cost-effectiveness of operations, ultimately leading to increased competitiveness and better utilization of resources.

In India, the FMCG sector plays a significant role in the growth and development of the nation by creating job opportunities, contributing to the Gross Domestic Product (GDP), and aiding the development of different sectors of the economy. Due to the sector's importance, there is an increasing number of players, leading to highly competitive behavior. Consequently, FMCG companies are adopting various strategies to outperform their competitors, with one such strategy being the implementation of Cross-Docking logistics. This method is believed to enhance efficiency within the sector.

Operational efficiency in India's FMCG sector encompasses streamlined supply chain management, optimized inventory practices, efficient production processes, and advanced distribution strategies. Collaborative partnerships with retailers, technology integration, waste reduction, and stringent quality control contribute to the sector's effectiveness. By balancing production, distribution, and demand, FMCG companies can enhance competitiveness, minimize costs, and ensure prompt delivery of quality products to consumers across the diverse Indian market.

Despite the existing literature and studies on optimizing Cross-Docking logistics practices and their impact on operational structures, scholars have yet to explore the combined effects of both direct-to-customer and direct-to-line logistics practices on the efficiency of FMCG firms. This study aims to address this question and provide guidance to the manufacturing sector in the country.

# 2. Objectives and Methodology

# 2.1 Objectives

The diploma thesis aims to apply selected methods of logistics management to the implementation and criteria optimization for the fast-moving goods. This primary objective is to investigate the optimization of Cross-Docking methods and their impact on operational efficiency in the FMCG sector in India. The secondary objectives of the study are as follows: to identify the key Cross-Docking logistics practices employed in the FMCG sector in India, to assess the optimization of these key Cross-Docking logistics practices and their influence on operational efficiency within the FMCG sector in India, to examine whether a significant relationship exists between Cross-Docking practices and operational efficiency in the FMCG sector in India, to identify the major challenges faced by Cross-Docking practices in the FMCG sector in India.

# 2.2 Hypothesis

H1: Logistic Cross-Docking has no significant impact on operational efficiency.

H2: Direct-to-line logistic has no significance impact on operational efficiency.

H3: Direct-to-customer logistic has no significance impact on operational efficiency.

# 2.3 Methodology

The theoretical part of the thesis will be processed in the form of literary research to create an overview of the current state of knowledge in logistics management. Scholarly research will be a theoretical basis for the subsequent application part of the thesis, which will use adequate methods for optimizing logistics processes in fast-moving goods. The research design serves as a comprehensive plan outlining how the researcher intends to address the research question and achieve the research objectives. To accomplish this, appropriate strategies need to be determined. In this study, a survey research design will be employed to select samples from the organization's population. The research design will utilize oral interviews and questionnaires to gather information from the respondents. This approach was chosen because the analysis aims to provide a broad overview of the impact of Cross-Docking logistics on operational efficiency in the FMCG sector. The survey

approach is ideal as it allows for wide dissemination across a large geographical region and numerous organizations. The sample size for this study is determined to be 196 respondents, selected using purposive and simple random sampling methods. The selection process ensures equal opportunities for senior employees, junior employees, and management personnel to be included in the sample. Primary data will be collected for this study, primarily through the use of questionnaires. The questionnaire is divided into four sections: demographic characteristics, logistic direct-to-line, logistic direct-to-customer, and operational efficiency. A five-point Likert scale will be employed for the logistic direct-to-line, logistic direct-to-customer, and operational efficiency sections. The Likert scale is coded as follows: 1 - Strongly Disagree, 2 - Disagree, 3 - Neutral, 4 - Agree, and 5 - Strongly Agree. Content validity will be employed to ensure the accuracy of the methodology used and to ensure that the tests accurately measure the intended principles.

# 3. Literature Review

# 3.1 Logistic Management

Logistics and supply chain management play a crucial role in today's globalized and interconnected business environment. Effective management of logistics and supply chain activities is essential for organizations to achieve operational efficiency, customer satisfaction, and competitive advantage. This literature review aims to explore the key concepts, challenges, and advancements in logistics and supply chain management. (Ghadge et al, 2020)

**Definition and Scope of Logistics and Supply Chain Management**: Logistics refers to the process of planning, implementing, and controlling the efficient flow and storage of goods, services, and related information from point of origin to point of consumption. On the other hand, supply chain management involves the coordination and integration of various activities and stakeholders involved in procuring, producing, and delivering products or services to end customers. (Das & Jharkharia, 2018)

Importance of Logistics and Supply Chain Management: Effective logistics and supply chain management provide several benefits to organizations. These include cost reduction through streamlined processes, improved customer service through timely delivery, enhanced inventory management, optimized transportation and distribution networks, and increased overall organizational performance. (Yu et al, 2016)

# **Key Components of Logistics and Supply Chain Management:**

Procurement: This involves the sourcing and acquisition of raw materials, components, and services required for production or service delivery.

Production and Operations: This includes the conversion of inputs into finished goods or services through manufacturing or service operations. (Mangan & Lalwani, 2016)

Inventory Management: It focuses on optimizing inventory levels to meet customer demands while minimizing carrying costs and stock outs.

Transportation and Distribution: This component involves the movement of goods from suppliers to customers through various modes of transportation and the design of efficient distribution networks. (Langley et al, 2020)

Information Flow: Effective information flow is critical for coordinating activities, sharing data, and making informed decisions across the supply chain. (Waters, 2019)

#### **Challenges in Logistics and Supply Chain Management:**

Globalization: The expansion of markets and operations across borders introduces complexities in managing logistics and supply chains due to different regulations, cultural differences, and longer lead times.

Demand Volatility: Fluctuating customer demand patterns require agile and responsive supply chains to avoid excess inventory or stock outs. (Christopher, 2016)

Inventory Management: Balancing inventory levels to meet demand while minimizing holding costs and obsolescence poses a significant challenge.

Transportation and Logistics Costs: Rising fuel prices, infrastructure limitations, and complex trade regulations contribute to the increasing costs of transportation and logistics operations. (Fernie & Sparks, 2018)

Risk Management: Supply chain disruptions, such as natural disasters, geopolitical events, or supplier failures, require proactive risk management strategies. (Litke et al, 2019)

# **Technological Advancements in Logistics and Supply Chain Management:**

Internet of Things (IoT): IoT devices enable real-time tracking of assets, inventory, and vehicles, allowing for better visibility and monitoring throughout the supply chain.

Big Data Analytics: Advanced analytics techniques help in analyzing vast amounts of data to identify patterns, optimize operations, and improve decision. (Treiblmaier, 2019)

Blockchain Technology: Blockchain provides a decentralized and secure ledger system that enhances transparency, traceability, and trust in supply chain transactions.

Artificial Intelligence (AI) and Machine Learning (ML): AI and ML algorithms can automate and optimize various aspects of logistics and supply chain management, including demand forecasting, route optimization, and predictive maintenance. (Min et al, 2019)

# **Sustainable Logistics and Supply Chain Management:**

Environmental Considerations: The growing awareness of environmental issues has led to the adoption of sustainable practices in logistics and supply chain management. This includes reducing carbon emissions through efficient transportation, using eco-friendly packaging materials, and implementing green initiatives in warehouse operations.

Reverse Logistics: Managing the reverse flow of products, such as returns, repairs, and recycling, is an essential aspect of sustainable supply chain management. Organizations are developing strategies to minimize waste, recover value from returned products, and promote circular economy principles.

Collaboration and Partnerships: Sustainable logistics and supply chain management often require collaboration with suppliers, customers, and other stakeholders. Collaborative initiatives can lead to shared resources, knowledge sharing, and collective efforts to minimize environmental impacts. (Grant et al, 2017)

# **Risk Management in Logistics and Supply Chain:**

Supply Chain Resilience: Building resilience in supply chains is crucial for mitigating risks and managing disruptions. This involves developing contingency plans, diversifying supplier networks, and implementing robust risk assessment and monitoring systems.

Cyber Security: With the increasing digitalization of supply chain processes, cyber security has become a critical concern. Protecting data and information systems from cyber threats is essential to maintain the integrity and security of supply chain operations.

Business Continuity Planning: Organizations need to have robust business continuity plans in place to ensure the smooth operation of logistics and supply chain activities during unforeseen events. This includes identifying critical processes, establishing alternative sourcing options, and developing response strategies. (Choi et al, 2016)

# **Supply Chain Integration and Collaboration:**

Vendor-Managed Inventory (VMI): VMI is a collaborative approach where suppliers manage inventory levels at customer locations based on real-time data. This enables better inventory control, reduces stock outs, and enhances supply chain efficiency.

Just-in-Time (JIT) and Lean Principles: JIT and lean principles aim to eliminate waste, reduce lead times, and improve overall efficiency. These approaches focus on producing and delivering products or services at the right time, in the right quantity, and with minimal inventory.

Strategic Alliances: Organizations are forming strategic alliances and partnerships to leverage each other's strengths, share resources, and achieve mutual benefits. These collaborations can lead to improved supply chain performance, innovation, and market expansion. (Kang & Moon, 2016)

#### **Ethical and Social Responsibility in Supply Chains:**

Supply Chain Transparency: There is an increasing emphasis on supply chain transparency, particularly in industries such as apparel and food. Consumers are demanding visibility into the origins of products, fair labor practices, and adherence to ethical standards.

Corporate Social Responsibility (CSR): Organizations are incorporating CSR principles into their supply chain management practices. This includes ensuring fair treatment of workers, promoting sustainable sourcing, and contributing to local communities.

Humanitarian Logistics: Humanitarian logistics focuses on managing the supply chain during disaster relief efforts and humanitarian aid delivery. It involves coordinating logistics activities in challenging environments, ensuring timely delivery of essential goods, and maximizing efficiency to save lives. (Quarshie et al, 2016)

#### **Future Trends in Logistics and Supply Chain Management:**

Robotics and Automation: The use of robotics and automation technologies, such as autonomous vehicles, drones, and warehouse robots, is gaining momentum. These technologies offer opportunities to enhance efficiency, reduce costs, and improve safety in logistics operations.

Digital Twins: Digital twins, virtual replicas of physical assets or processes, are being used to optimize supply chain operations. They enable simulations, predictive analytics, and planning for improved decision and performance optimization. (Lamba, & Singh, 2017)

Augmented Reality (AR) and Virtual Reality (VR): AR and VR technologies have the potential to revolutionize training, remote collaboration, and visualization in logistics and supply chain management. They can be used for virtual warehousing, product assembly, and remote maintenance support.

Logistics and supply chain management are integral to the success of organizations in today's dynamic business landscape. This literature review highlighted the definition, scope, importance, challenges, and technological advancements in the field. By understanding these key aspects, organizations can enhance their logistics and supply chain capabilities, improve operational efficiency, and gain a competitive edge in the marketplace. (Langley et al, 2020)

# 3.2 Cross-Docking

Cross-docking is a logistics strategy that aims to streamline the flow of goods in a supply chain by minimizing the time products spend in a warehouse. It involves unloading incoming shipments from suppliers and loading them directly onto outbound vehicles for distribution to customers, with little to no storage time in between. This strategy has gained significant attention in recent years due to its potential to reduce inventory carrying costs, improve order fulfillment speed, and enhance supply chain efficiency. (Kiani et al, 2020)

# **Benefits of Cross-Docking:**

Several studies have highlighted the advantages of cross-docking in supply chain management. Firstly, it helps reduce inventory holding costs by eliminating the need for long-term storage. Since products move quickly through the facility, there is less need for warehouse space and associated overhead costs. Cross-docking also reduces the risk of inventory obsolescence, as goods are swiftly transferred from suppliers to customers without excessive handling. (Benrqya, 2019)

Secondly, cross-docking improves order fulfillment speed. By bypassing the traditional warehousing process, products reach customers more rapidly, reducing delivery lead times. This is particularly advantageous for industries with time-sensitive products or where just-in-time delivery is critical. Faster order fulfillment enhances customer satisfaction, leading to increased loyalty and potentially higher sales. (Ahmadizar et al, 2015)

Thirdly, cross-docking enables consolidation and deconsolidation of shipments. Incoming goods from multiple suppliers can be combined into larger shipments, reducing transportation costs and increasing efficiency. Similarly, shipments destined for multiple customers can be deconsolidated at the cross-docking facility, ensuring accurate and timely delivery to individual destinations. (Theophilus et al, 2021)

# **Challenges and Considerations:**

While cross-docking offers significant benefits, its implementation is not without challenges. One of the main challenges is coordinating the arrival and departure times of incoming and outgoing shipments. Synchronizing these activities requires effective communication and collaboration between suppliers, carriers, and the cross-docking facility. Any delays or disruptions in the supply chain can adversely affect the efficiency of cross-docking operations. (Ardakani & Fei, 2020)

Another challenge is managing the flow of information. Real-time visibility and accurate data exchange are crucial for effective cross-docking. Information systems and technologies, such as barcoding, RFID, and EDI, play a vital role in tracking and tracing products, ensuring accurate inventory management, and facilitating seamless coordination among stakeholders. (Rezaei & Kheirkhah, 2018)

Additionally, product characteristics and compatibility with cross-docking operations must be considered. Fragile or perishable goods may require special handling and storage conditions, which can complicate the cross-docking process. Similarly, product packaging

and labeling should be designed to facilitate efficient handling and minimize errors during the transfer. (Barsing et al, 2018)

# **Implementation Strategies:**

Successful implementation of cross-docking requires careful planning and consideration of various factors. One key strategy is to classify products based on their demand patterns, storage requirements, and compatibility with cross-docking operations. High-demand, fast-moving items are ideal candidates for cross-docking, while slow-moving or specialized products may not be suitable. (Rezaei & Kheirkhah, 2017)

Optimal facility layout design is another critical factor. The layout should minimize travel distances, facilitate smooth flow of goods, and ensure efficient utilization of resources. Consideration should be given to factors such as dock configurations, storage areas for temporary holding, and the location of value-added services, if applicable. (Kellar, 2016)

Collaboration with suppliers and carriers is vital for cross-docking success. Building strong relationships and establishing clear communication channels can help in aligning schedules, improving coordination, and resolving any potential conflicts or disruptions. The integration of information systems and technologies across stakeholders also enhances visibility, traceability, and overall supply chain performance. (Cóccola et al, 2015)

# **Impact on Supply Chain Performance:**

Moreover, cross-docking can contribute to sustainability goals by reducing the carbon footprint associated with warehousing and transportation. The elimination of long-term storage and the consolidation of shipments result in fewer warehouse operations and optimized transportation routes, leading to reduced energy consumption and emissions. (Rahmandoust & Soltani, 2019)

Cross-docking is a logistics strategy that offers several benefits for supply chain management, including reduced inventory costs, improved order fulfillment speed, and enhanced overall efficiency. While challenges exist in terms of coordination, information flow, and product compatibility, effective implementation strategies and collaboration among stakeholders can overcome these obstacles. The positive impact of cross-docking

on supply chain performance and sustainability makes it a compelling option for organizations seeking to optimize their logistics operations. (Mohtashami et al, 2015)

Inventory turnover is a crucial metric that indicates how quickly inventory is sold and replenished. Cross-docking helps reduce inventory holding costs by minimizing the time products spend in the warehouse. With faster movement of goods, inventory turnover rates tend to increase, freeing up capital and reducing the risk of inventory. (Benrqya et al, 2020)

Order cycle time refers to the time it takes from receiving an order to delivering the products to the customer. Cross-docking allows for faster order fulfillment by eliminating the storage and processing time in traditional warehouses. By bypassing intermediate storage, orders can be processed and shipped more quickly, resulting in shorter order cycle times and improved customer satisfaction. (Birim, 2016)

Transportation costs are a significant component of overall supply chain expenses. Cross-docking enables the consolidation of shipments, reducing the number of individual deliveries. This consolidation leads to better truckload utilization and optimized transportation routes, resulting in lower transportation costs. Additionally, cross-docking can facilitate the use of alternative transportation modes, such as rail or intermodal, further reducing costs and environmental impact. (Dulebenets, 2019)

Supply chain visibility and traceability are essential for effective decision-making and coordination. Cross-docking operations require accurate and real-time information exchange among suppliers, carriers, and the cross-docking facility. Information systems and technologies, such as barcoding, RFID, and EDI, play a crucial role in providing visibility into product movements, inventory levels, and order status. Improved visibility leads to better inventory management, reduced stock outs, and enhanced supply chain responsiveness. (Dulebenets, 2018)

Customer satisfaction is a key measure of supply chain performance. By reducing order cycle times, cross-docking enables faster delivery and enhances overall customer satisfaction. Customers benefit from shorter lead times, improved order accuracy, and more reliable delivery performance. Satisfied customers are more likely to become repeat customers and promote positive word-of-mouth, contributing to business growth and profitability. (Vincent et al, 2016)

Furthermore, cross-docking can have a positive impact on overall supply chain agility and resilience. The ability to quickly move products through the supply chain and respond to changing demand patterns is critical in today's dynamic business environment. Cross-docking facilitates a more flexible and responsive supply chain, enabling organizations to adapt to market fluctuations, seasonal demands, and disruptions. (Nurprihatin et al, 2021)

The cross-docking offers significant advantages in terms of inventory cost reduction, order fulfillment speed, and overall supply chain efficiency. Through careful implementation strategies, effective collaboration among stakeholders, and the use of information systems and technologies, organizations can leverage cross-docking to improve key performance metrics such as inventory turnover, order cycle time, transportation costs, and customer satisfaction. Moreover, cross-docking contributes to sustainability goals by optimizing warehouse and transportation operations, resulting in reduced energy consumption and emissions. As supply chains continue to evolve, cross-docking remains a valuable strategy for organizations seeking to enhance their logistics operations and gain a competitive edge in the marketplace. (Buijs et al, 2016)

# 3.3 Operational Efficiency

Operational efficiency plays a pivotal role in the success of organizations, particularly in the Fast-Moving Consumer Goods (FMCG) industry. In this literature review, we aim to explore the concept of operational efficiency, its significance in the FMCG industry, the key performance indicators (KPIs) used to measure efficiency, and the role of cross-docking in improving these metrics. By understanding and enhancing operational efficiency, FMCG companies can streamline their processes, reduce costs, and meet customer demands more effectively. (Rodríguez et al, 2020)

Conceptualizing Operational Efficiency: Operational efficiency refers to the ability of an organization to utilize its resources optimally in order to achieve its desired outcomes. In the context of the FMCG industry, operational efficiency involves maximizing productivity, minimizing waste, and ensuring smooth operations throughout the supply chain. Efficient operations enable FMCG companies to meet customer demands promptly, competitive pricing, and adapt market conditions. (Somjai & Jermsittiparsert, 2019)

Significance of Operational Efficiency in the FMCG Industry: Operational efficiency holds significant importance in the FMCG industry due to its unique characteristics, including high customer demand, perishable products, short product lifecycles, and intense competition. Achieving operational efficiency in this industry allows companies to respond swiftly to market trends, reduce lead times, minimize stockouts, and optimize inventory management. Moreover, operational efficiency can result in cost savings, improved customer satisfaction, and enhanced overall performance. (Lim et al, 2021)

Key Performance Indicators (KPIs) for Measuring Efficiency: In order to evaluate and monitor operational efficiency, FMCG companies rely on a range of key performance indicators (KPIs). Some commonly used KPIs in the FMCG industry include:

Overall Equipment Effectiveness (OEE): OEE measures the efficiency of production equipment by considering factors such as availability, performance, and quality. It provides insights into equipment utilization and identifies opportunities for improvement.

Order Fulfillment Rate: This KPI measures the percentage of customer orders that are fulfilled accurately and within the specified time frame. It reflects the ability of the organization to meet customer expectations efficiently. (Wu et al, 2016)

Inventory Turnover Ratio: This ratio calculates how quickly a company's inventory is sold and replaced within a specific time period. Higher inventory turnover indicates efficient inventory management and reduced carrying costs.

Perfect Order Rate: This KPI measures the percentage of orders that are delivered to customers without any errors, including incorrect items, damaged products, or late deliveries. A higher perfect order rate indicates operational efficiency in order processing and fulfillment. (Rejeb et al, 2022)

On-Time Delivery: On-time delivery measures the percentage of orders that are delivered to customers within the agreed-upon timeframe. It demonstrates the organization's ability to meet delivery deadlines efficiently. (Hastig & Sodhi, 2020)

Role of Cross-Docking in Improving Operational Efficiency: Cross-docking is a logistics strategy that involves unloading incoming shipments from suppliers and directly loading them onto outbound vehicles for distribution to customers. It eliminates the need

for long-term storage and minimizes handling and inventory costs. Cross-docking can significantly improve operational efficiency in the FMCG industry in several ways:

Reduced Inventory Holding Costs: By bypassing long-term storage, cross-docking enables FMCG companies to reduce their inventory holding costs. This is particularly advantageous for perishable goods with shorter shelf lives.

Faster Order Fulfillment: Cross-docking facilitates faster order processing and fulfillment by eliminating the need for time-consuming storage and picking processes. This enables FMCG companies to respond quickly to customer demands and reduces lead times.

Enhanced Supply Chain Visibility: Cross-docking enhances supply chain visibility by eliminating the need for intermediate storage facilities. It allows real-time tracking and monitoring of products, which improves overall supply chain efficiency. (Pasi et al, 2020)

Improved Coordination with Suppliers and Retailers: Cross-docking encourages closer collaboration and coordination between FMCG companies, suppliers, and retailers. It facilitates timely deliveries, reduces stock-outs, and enables better synchronization of supply and demand. By eliminating the need for intermediate storage, cross-docking minimizes delays and bottlenecks, ensuring a smooth flow of goods throughout the supply chain.

Cost Savings: Cross-docking can lead to significant cost savings in the FMCG industry. By reducing the need for warehousing and inventory holding, companies can reduce labor costs, storage expenses, and inventory obsolescence. Moreover, cross-docking reduces handling and transportation costs by consolidating shipments and optimizing delivery routes. (Sener et al, 2019)

Enhanced Flexibility and Agility: In the FMCG industry, where demand patterns can change rapidly, cross-docking offers greater flexibility and agility. It allows companies to respond swiftly to fluctuations in customer demand, promotional activities, or seasonal variations. By eliminating the need for long-term storage, FMCG companies can adjust their supply chain operations more efficiently.

Improved Product Freshness: For perishable FMCG products, maintaining freshness is crucial. Cross-docking enables faster movement of goods from suppliers to retailers,

minimizing the time spent in storage. This ensures that products reach customers in optimal condition, reducing the risk of spoilage and preserving product quality. (Richey et al, 2016)

Reduced Environmental Impact: Cross-docking can contribute to environmental sustainability in the FMCG industry. By optimizing transportation routes and reducing the overall distance traveled, companies can minimize carbon emissions and energy consumption. Additionally, the reduction in packaging materials associated with storage can lead to further environmental benefits. (Liu et al, 2021)

Challenges and Considerations in Achieving Operational Efficiency: While operational efficiency offers numerous benefits, FMCG companies face certain challenges and considerations in achieving it:

Supply Chain Complexity: The FMCG industry operates within complex and interconnected supply chains involving numerous suppliers, distributors, and retailers. Coordinating these stakeholders and managing the flow of goods can be challenging, requiring effective communication, information, and collaboration. (Freitas et al, 2020)

Technology Integration: Embracing technology and integrating it into operations is crucial for achieving operational efficiency. However, FMCG companies may face challenges related to the implementation and integration of new technologies, such as enterprise resource planning (ERP) systems, warehouse management systems (WMS), and transportation management systems (TMS). Overcoming these challenges requires careful planning, employee training, and change management strategies. (Zhang et al, 2016)

Demand Forecasting: Accurate demand forecasting is vital for operational efficiency in the FMCG industry. Companies must analyze market trends, consumer behavior, and historical data to predict demand patterns. However, forecasting accuracy can be influenced by various factors, such as seasonality, promotional activities, and unexpected market fluctuations. FMCG companies need to continuously improve their forecasting capabilities to ensure efficient production and inventory management. (Krishnan et al, 2020)

Supplier and Vendor Management: Efficient supplier and vendor management is critical for operational efficiency. FMCG companies must establish strong relationships

with suppliers, negotiate favorable contracts, and ensure timely and reliable deliveries. Effective supplier performance measurement and evaluation systems can help identify areas for improvement and foster long-term partnerships.

Continuous Improvement Culture: Achieving and sustaining operational efficiency requires a culture of continuous improvement within the organization. FMCG companies need to foster a mindset of innovation, encourage employee involvement, and establish mechanisms for collecting and implementing suggestions for process optimization.

Operational efficiency is a critical factor for success in the FMCG industry. By effectively managing resources, streamlining processes, and optimizing supply chain operations, FMCG companies can achieve significant cost savings, enhance customer satisfaction, and gain a competitive edge. Key performance indicators provide measurable benchmarks to assess operational efficiency, and cross-docking emerges as a valuable strategy to improve overall efficiency in the FMCG industry. Embracing operational efficiency as a core principle can empower FMCG organizations to thrive in today's dynamic and demanding market landscape. (Wanganoo & Shukla, 2020)

In the dynamic and highly competitive FMCG industry, operational efficiency is a key driver of success. By focusing on operational efficiency and leveraging key performance indicators, FMCG companies can streamline their processes, enhance customer satisfaction, and achieve cost savings. Cross-docking emerges as a valuable strategy for improving operational efficiency, enabling faster order fulfillment, reducing inventory costs, enhancing supply chain visibility, and fostering collaboration with suppliers and retailers. (Fatorachian & Kazemi, 2021)

However, FMCG companies must also address challenges related to supply chain complexity, technology integration, demand forecasting, supplier management, and fostering a culture of continuous improvement. By addressing these challenges and embracing operational efficiency as a core principle, FMCG companies can position themselves for sustained success in a rapidly evolving marketplace. (Hahn, 2020)

# 3.4 Inventory Management

Inventory management plays a crucial role in the fast-moving consumer goods (FMCG) sector. Effective inventory management ensures that the right products are

available in the right quantities at the right time, minimizing stock outs and ensuring high levels of customer satisfaction. This literature review aims to discuss the role of inventory management in the FMCG sector, with a particular focus on how cross-docking methods can impact inventory levels, order fulfillment, and stock outs. Additionally, relevant inventory management models and techniques will be explored. (Feng et al, 2018)

# **Role of Inventory Management in the FMCG Sector:**

Inventory management is vital in the FMCG sector due to its unique characteristics. FMCG products have a high turnover rate, short shelf life, and often face fluctuating demand patterns. As a result, maintaining optimal inventory levels is essential to ensure timely order fulfillment and avoid stock outs. Effective inventory management helps in streamlining the supply chain, improving operational efficiency, and reducing costs. (Rejeb et al, 2019)

One key aspect of inventory management is demand forecasting. Accurate demand forecasting allows FMCG companies to estimate future demand patterns and adjust their inventory levels accordingly. Various forecasting techniques, such as time series analysis, regression analysis, and artificial intelligence-based algorithms, can be employed to predict demand accurately. By using these techniques, companies can optimize their inventory levels and reduce the risk of excess or insufficient stock. (Herczeg et al, 2018)

Another crucial factor in inventory management is inventory control. Inventory control involves determining the optimal stock levels, reorder points, and safety stock levels. This ensures that the right quantity of products is available to meet customer demand while minimizing inventory carrying costs. Various inventory control models, such as Economic Order Quantity (EOQ), Just-in-Time (JIT), and Material Requirements Planning (MRP), can be utilized to strike a balance between inventory levels and costs. (Plinere & Borisov, 2015)

# **Impact of Cross-Docking Methods on Inventory Levels:**

Cross-docking is a logistics strategy that involves unloading incoming shipments from suppliers and loading them directly onto outbound vehicles for immediate distribution to customers or retail stores, bypassing the need for long-term storage in warehouses. Cross-docking can have a significant impact on inventory levels in the FMCG sector. (Priniotakis & Argyropoulos, 2018)

Firstly, cross-docking reduces the need for holding high levels of inventory in warehouses. Instead of storing products for extended periods, they are quickly transferred from the inbound transportation vehicle to the outbound vehicle. This minimizes the time products spend in inventory, leading to lower carrying costs and reduced inventory obsolescence risks. (Song et al, 2020)

Secondly, cross-docking enables faster order fulfillment. By bypassing the traditional warehousing process, products can be received, sorted, and shipped within a shorter time frame. This allows FMCG companies to respond swiftly to customer orders and reduce lead times, thereby improving customer satisfaction. (Bertsimas et al, 2016)

Thirdly, cross-docking can help mitigate the risk of stock outs. By reducing the time products spend in inventory and expediting the distribution process, the likelihood of running out of stock is minimized. This is important in the FMCG sector, where stock outs can result in lost sales, dissatisfied customers, and damage to brand reputation. (Ahmadi et al. 2019)

# **Relevant Inventory Management Models and Techniques:**

Economic Order Quantity (EOQ): The EOQ model calculates the optimal order quantity by balancing inventory holding costs and ordering costs. By determining the order quantity that minimizes the total cost, FMCG companies can avoid excessive inventory levels and reduce costs. (Perez et al, 2021)

Just-in-Time (JIT): JIT is a lean inventory management approach that aims to minimize inventory levels by synchronizing production with demand. FMCG companies adopting JIT focus on producing and delivering products in response to customer orders, eliminating the need for excessive inventory. (Shen et al, 2016)

Vendor-Managed Inventory (VMI): VMI is a collaborative inventory management approach where the supplier is responsible for monitoring and replenishing the inventory at the retailer's or distributor's location. This helps in reducing stock outs and improves supply chain coordination. (Oluwaseyi et al, 2017)

ABC Analysis: ABC analysis categorizes products based on their value and importance, allowing companies to prioritize inventory management efforts. A items, which represent high-value products with significant sales, receive greater attention, while C items, representing low-value items, are managed with less focus. (Inegbedion et al, 2019)

RFID Technology: Radio Frequency Identification (RFID) technology can be utilized for real-time inventory tracking and management. RFID tags attached to products enable accurate and efficient inventory monitoring, reducing the risk of stock outs and improving supply chain visibility. (Tejesh & Neeraja, 2018)

# **Cross-Docking Methods and Order Fulfillment:**

Cross-docking methods have a significant impact on order fulfillment in the FMCG sector. Traditional warehousing involves storing products for extended periods before fulfilling customer orders. However, cross-docking bypasses this storage process, allowing for faster product transfer and shipment. This results in reduced lead times and improved order fulfillment rates. (Chan et al, 2017)

By adopting cross-docking, FMCG companies can streamline their supply chain operations and improve the overall efficiency of order processing. The inbound shipments are quickly unloaded, sorted, and directly loaded onto outbound vehicles, minimizing handling time and reducing the risk of errors or delays. This efficient transfer process enables FMCG companies to fulfill customer orders rapidly, meeting tight delivery schedules and enhancing customer satisfaction. (Mamani et al, 2017)

Furthermore, cross-docking allows for better coordination and collaboration between suppliers and retailers. Through real-time information sharing and effective communication, suppliers can ensure that the right products are shipped at the right time to meet retailer demands. This synchronization between suppliers and retailers minimizes inventory holding costs and reduces the risk of overstocking or stock outs. As a result, FMCG companies can maintain optimal inventory levels and improved order fulfillment rates. (Gallino et al, 2017)

# **Impact of Cross-Docking on Stock outs:**

Stock outs, or situations where a product is out of stock when demanded by a customer, can have detrimental effects on the FMCG sector. They can result in lost sales, dissatisfied customers, and damaged brand reputation. Cross-docking methods can play a crucial role in mitigating the risk of stock outs. (Muchaendepi et al, 2019)

By reducing the time products spend in inventory, cross-docking minimizes the likelihood of stock outs. Traditional warehousing involves longer storage durations, increasing the chances of products running out of stock before they are replenished. In contrast, cross-docking enables a faster turnaround time, ensuring that products move swiftly through the supply chain and reach the customer without delay. (Marklund & Berling, 2017)

In addition, cross-docking improves supply chain visibility and enhances inventory monitoring capabilities. Real-time tracking systems and advanced technologies, such as barcode scanning or RFID, can be employed during the cross-docking process to monitor product movement and inventory levels accurately. This visibility allows FMCG companies to identify potential stock outs in advance and take proactive measures to replenish stock or adjust production schedules accordingly. (Ho et al, 2021)

By minimizing stock outs through effective cross-docking methods, FMCG companies can maintain high levels of customer satisfaction. Customers can rely on the availability of their preferred products, resulting in repeat purchases and brand loyalty.

Safety Stock: Safety stock refers to the additional inventory held as a buffer to mitigate unexpected fluctuations in demand or supply disruptions. FMCG companies can strategically determine safety stock levels based on factors such as lead time variability, demand volatility, and desired service levels. By maintaining adequate safety stock, companies can reduce the risk of stock outs during uncertainty. (Sarkar, S., & Kumar, 2015)

Collaborative Planning, Forecasting, and Replenishment (CPFR): CPFR is a collaborative inventory management approach that involves shared forecasting and replenishment planning between suppliers and retailers. Through joint planning and information sharing, FMCG companies can synchronize their inventory levels and ensure efficient replenishment, reducing stock outs and enhancing overall supply chain performance. (Dillon et al, 2017)

Continuous Replenishment: Continuous replenishment is a strategy where products are continuously replenished based on actual sales data or predefined inventory triggers. This approach eliminates the need for periodic order placements and reduces the risk of stock outs by maintaining a steady supply of products based on real-time demand information. (Panigrahi et al, 2017)

Cross-Docking Optimization Models: Various mathematical models, such as the vehicle routing problem or the cross-docking location-allocation problem, can be employed to optimize cross-docking operations. These models consider factors such as transportation costs, handling time, and product characteristics to determine the most efficient cross-docking configurations, resulting in improved inventory management and order fulfillment.

The effective inventory management is essential for FMCG companies to meet customer demands, minimize stock outs, and ensure timely order fulfillment. Cross-docking methods have a significant impact on inventory levels, order fulfillment, and stock outs by reducing warehousing requirements, enabling faster product transfer, and improving supply chain coordination. (Chen et al, 2019)

By implementing relevant inventory management models and techniques such as EOQ, JIT, VMI, ABC analysis, RFID technology, safety stock, CPFR, continuous replenishment, and cross-docking optimization models, FMCG companies can optimize their inventory management processes. These strategies help in achieving efficient supply chain operations, reducing costs, and providing superior customer service. By continuously evaluating and improving their inventory management practices, FMCG companies can stay competitive in the dynamic and fast-paced industry. (Tsai & Chen, 2017)

# 3.5 Indian FMCG Sector

The Fast-Moving Consumer Goods (FMCG) sector plays a pivotal role in the Indian economy, being one of the largest and fastest-growing sectors. FMCG products are those that are consumed frequently and are relatively low-cost, such as food and beverages, personal care products, household items, and tobacco. (Sen & Chaudhuri, 2017)

**Growth of the FMCG Sector in India:** The FMCG sector in India has witnessed significant growth over the past few decades. One of the key drivers of this growth is the

rising population, particularly the middle-class segment with increasing disposable incomes. The changing consumer preferences and lifestyles have also contributed to the growing demand for FMCG products. Additionally, urbanization, increasing literacy, and expansion of organized retail have further fueled the growth of the sector. (Gangil & Nathani, 2018)

Market Structure and Key Players: The FMCG market in India is highly competitive and characterized by the presence of both domestic and multinational companies. Several major players dominate the market, including Hindustan Unilever Limited (HUL), Procter & Gamble (P&G), Nestlé, ITC Limited, and Britannia Industries. These companies have established strong distribution networks and brand recognition, giving them a competitive edge. (Mahajan, 2020)

**Rural Market Potential:** While urban areas have traditionally been the primary market for FMCG products, rural areas offer immense untapped potential. The rural market in India is vast, with a significant population that is gradually gaining purchasing power. Companies have started focusing on rural penetration strategies, including innovative marketing techniques, product localization, and distribution channel expansion, to tap into this potential. (Singh & Misra, 2018)

**Distribution and Supply Chain Management:** Efficient distribution and supply chain management are critical for the success of FMCG companies. Due to the vast geographic expanse of India, reaching remote areas with limited infrastructure can be challenging. However, advancements in logistics and supply chain technologies have helped companies streamline their operations and improve product availability and delivery efficiency. (Naik & Sudina, 2017)

Consumer Behavior and Brand Loyalty: Understanding consumer behavior is essential for FMCG companies to develop effective marketing strategies. Indian consumers are price-sensitive and often seek value for money. Brand loyalty is also a significant factor influencing consumer choices, with established brands enjoying a strong competitive advantage. Companies invest in market research and product innovation to align with changing consumer preferences and maintain customer loyalty. (Trivedi, 2018)

**Regulatory Environment:** The FMCG sector in India is subject to various regulations, including labeling requirements, quality standards, and advertising guidelines.

The Food Safety and Standards Authority of India (FSSAI) regulates the quality and safety of food products, while the Advertising Standards Council of India (ASCI) oversees advertising practices. Compliance with these regulations is crucial for companies operating in the FMCG sector. (Banerjee, 2015)

Challenges and Future Outlook: Despite its growth and potential, the FMCG sector in India faces several challenges. These include intense competition, price sensitivity, distribution complexities, and changing consumer preferences. Moreover, the COVID-19 pandemic has posed additional challenges, such as supply chain disruptions and shifts in consumer buying behavior. However, the sector is expected to rebound strongly as the economy recovers, and companies adapt to the evolving market dynamics. (Azhagaiah, R., & Gejalakshmi, 2015)

Marketing and Advertising Strategies: Marketing and advertising play a crucial role in promoting FMCG products and creating brand awareness. Companies adopt various strategies to reach their target audience effectively. Television, print media, digital marketing, and social media platforms are commonly used to advertise FMCG products. Additionally, companies invest in promotional activities, such as celebrity endorsements, in-store displays, and attractive packaging and drive sales. (Thangaraja, 2015)

**E-commerce and Digital Transformation:** The rapid growth of e-commerce has had a profound impact on the FMCG sector in India. Online platforms provide consumers with convenience, wide product choices, and competitive pricing. Many FMCG companies have recognized the importance of e-commerce and established their online presence or partnered with e-commerce platforms to leverage the digital market. This digital transformation has allowed companies to reach a broader customer base and enhance customer engagement through personalized marketing and targeted promotions. (Shrivastava et al, 2018)

Innovation and Product Development: Innovation and product development are essential for FMCG companies to stay competitive and meet evolving consumer demands. Companies invest in research and development to introduce new and improved products, cater to changing preferences, and differentiate themselves from competitors. Innovation can take various forms, including product formulation, packaging design, and sustainable

practices. FMCG companies also focus on developing products that align with health and wellness trends, such as organic and natural products. (GejaLakshmi & Azhagaiah, 2015)

Sustainability and Corporate Social Responsibility (CSR): In recent years, sustainability and corporate social responsibility have gained prominence in the FMCG sector. Consumers are increasingly conscious of environmental and social issues, and they prefer brands that prioritize sustainability and ethical practices. FMCG companies are actively adopting sustainable sourcing, reducing waste, and supporting social initiatives to enhance brand image and attract environmentally conscious consumers. (Khan, 2017)

Impact of COVID-19 Pandemic: The COVID-19 pandemic has had a significant impact on the FMCG sector in India. The nationwide lockdowns and restrictions disrupted supply chains, manufacturing operations, and distribution networks. Consumer behavior also underwent changes, with a shift towards online shopping, increased demand for hygiene products, and a focus on health and wellness. FMCG companies had to quickly adapt to these changes, ensuring product availability, implementing safety protocols, and leveraging digital platforms to connect with consumers. (Pinto et al, 2022)

Government Initiatives and Policies: The Indian government has introduced various initiatives and policies to support the FMCG sector's growth and development. Initiatives such as Make in India, Goods and Services Tax (GST), and ease of doing business reforms have aimed to attract investment, improve manufacturing capabilities, and streamline the taxation system. The government's focus on rural development, infrastructure enhancement, and digital connectivity also provides opportunities for FMCG companies to expand their reach and tap into new markets. (Alie et al, 2019)

Future Prospects and Opportunities: The FMCG sector in India is expected to continue its growth trajectory in the coming years. Factors such as a growing population, rising disposable incomes, urbanization, and the expanding middle-class segment will drive the demand for FMCG products. The penetration of organized retail, e-commerce, and rural market development will further contribute to the sector's growth. However, companies need to adapt to changing consumer preferences, invest in digital technologies, and focus on sustainability to capitalize on future opportunities. (Saqib & Shah, 2022)

The FMCG sector in India has witnessed robust growth due to factors such as population growth, rising disposable incomes, and changing consumer preferences. The

market is highly competitive, with both domestic and multinational players vying for market share. The sector's future prospects remain optimistic, especially with the untapped potential in rural markets. However, companies must navigate challenges such as intense competition and evolving consumer behavior to sustain growth and profitability. (Prashar, 2022)

# 3.6 Green Supply Chain Management

In recent years, the concept of sustainability has gained significant attention in various industries, including logistics. As concerns about environmental degradation and climate change continue to grow, companies are increasingly focusing on adopting sustainable practices within their supply chains. This literature review aims to explore the environmental impact of cross-docking methods and their potential contribution to sustainable logistics practices in the Fast-Moving Consumer Goods (FMCG) sector. Additionally, we will discuss relevant initiatives, regulations, and best practices aimed at reducing carbon footprints and optimizing resource utilization in this context. (Tseng et al, 2019)

### **Sustainable Logistics and Green Supply Chain Management:**

Defining Sustainable Logistics: Sustainable logistics refers to the management of the flow of goods and services with a focus on minimizing environmental impact and promoting social responsibility. It encompasses various aspects, such as reducing carbon emissions, optimizing transportation networks, and resource efficiency. (Fahimnia et al, 2015)

Green Supply Chain Management (GSCM): Green Supply Chain Management aims to integrate sustainable practices into all stages of the supply chain. This approach considers not only environmental concerns but also social and economic factors. By adopting GSCM principles, companies can achieve improved environmental performance, cost savings, and enhanced brand reputation. (Masudin et al, 2018)

### **Cross-Docking Methods and Sustainability:**

Understanding Cross-Docking: Cross-docking is a logistics strategy that involves unloading incoming goods from one vehicle and directly loading them onto outbound

vehicles with minimal or no storage in between. This technique eliminates the need for long-term warehousing and reduces the overall handling time and costs. (Radasanu, 2016)

# **Environmental Benefits of Cross-Docking:**

Reduced Transportation Distance: By minimizing storage time and reducing the need for intermediate storage facilities, cross-docking can significantly reduce transportation distances, thereby reducing fuel consumption and greenhouse emissions. (Saedi et al, 2016)

Lower Energy Consumption: Compared to traditional warehousing practices, cross-docking requires less energy for material handling and inventory management, leading to lower energy consumption and associated environmental impacts.

Enhanced Vehicle Load Efficiency: Cross-docking enables more efficient use of transportation vehicles by consolidating shipments and optimizing load capacity, resulting in fewer trips and reduced carbon emissions. (Jaggernath & Khan, 2015)

### **Initiatives and Regulations Promoting Sustainable Logistics:**

Corporate Sustainability Initiatives: Many companies in the FMCG sector have recognized the importance of sustainability and have implemented various initiatives to reduce their environmental footprint. These initiatives include: implementation of ecofriendly packaging materials, adoption of energy-efficient transportation vehicles, and promotion of recycling and waste reduction programs. (Teixeira et al, 2016)

Government Regulations: Government bodies worldwide have introduced regulations and policies to encourage sustainable logistics practices. These regulations include: emission standards for transportation vehicles, mandatory carbon reporting and reduction targets, and financial incentives for adopting green technologies. (Singh & Trivedi, 2016)

### **Best Practices for Sustainable Logistics in the FMCG Sector:**

Collaborative Planning and Forecasting: Collaborative planning and forecasting enable better synchronization between supply and demand, minimizing waste and optimizing transportation routes, thus reducing the carbon footprint.

Efficient Route Planning and Vehicle Utilization: Optimizing transportation routes and maximizing vehicle load capacity can significantly reduce fuel consumption and emissions. Utilizing advanced route optimization software and adopting practices like backhauling and milk runs can further enhance efficiency. (Vanalle et al, 2017)

**Reverse Logistics and Recycling Programs:** Implementing effective reverse logistics processes and recycling programs enables the recovery and reuse of materials, reducing waste and conserving resources. This includes recycling packaging materials and properly disposing of hazardous waste. (Dubey et al, 2017)

**Adoption of Green Technologies:** Integrating innovative technologies, such as electric vehicles, autonomous logistics systems, and renewable energy sources, can help reduce carbon emissions and enhance overall sustainability in the FMCG sector.

Warehouse Design and Energy Efficiency: Designing warehouses with energy-efficient features, such as natural lighting, insulation, and energy management systems, can contribute to reducing energy consumption and operating costs. Additionally, implementing sustainable practices like rainwater harvesting and solar panels can further enhance resource utilization and sustainability. (Yildiz & Sezen, 2019)

Collaboration and Partnerships: Collaboration among supply chain stakeholders, including manufacturers, retailers, and logistics service providers, can lead to shared resources, optimized transportation networks, and reduced carbon emissions. Collaborative initiatives, such as sharing transportation capacity and consolidating shipments, promote sustainability by minimizing empty miles and improving efficiency. (Chin et al, 2015)

**Green Packaging:** The FMCG sector heavily relies on packaging materials, making it essential to adopt eco-friendly and recyclable options. Using lightweight materials, eliminating unnecessary packaging, and promoting the recycled content can significantly reduce waste and contribute to sustainable logistics practices. (Tumpa et al, 2019)

Challenges and Barriers: While sustainable logistics practices offer numerous benefits, there are several challenges and barriers that companies may face when implementing them in the FMCG sector.

Cost Considerations: Investing in green technologies, infrastructure, and training can involve significant upfront costs for companies. Financial constraints and the perception

that sustainable practices are costly can hinder the adoption of sustainable logistics practices.

Lack of Standardization and Metrics: There is a lack of standardized frameworks and metrics to measure and compare the environmental performance of logistics operations. This can make it challenging for companies to assess their sustainability efforts accurately and benchmark against industry standards. (Younis et al, 2016)

Complex Supply Chain Networks: FMCG supply chains often involve multiple stakeholders and complex networks, making it difficult to implement sustainable practices uniformly. Coordinating and aligning sustainability goals and practices across the entire supply chain can be a complex task. (Oliveira et al, 2018)

Regulatory and Policy Challenges: While government regulations and policies play a crucial role in promoting sustainable logistics, conflicting regulations across regions or countries can create challenges for companies operating globally. Compliance with diverse regulations and adapting to changing policies can be time-consuming and resource-intensive.

**Future Trends and Opportunities**: The FMCG sector will continue to witness advancements and opportunities in sustainable logistics practices.

Automation and Robotics: The adoption of automation and robotics technologies, such as automated guided vehicles and robotic picking systems, can enhance efficiency, reduce energy consumption, and improve sustainability in operations. (Malviya & Kant, 2015)

Internet of Things (IoT) and Data Analytics: IoT devices and data analytics can provide real-time visibility and insights into supply chain operations, enabling better decision-making and optimization. This can lead to more efficient transportation routes, reduced waste, and enhanced sustainability. (Jabbour & Sousa, 2016)

Circular Economy and Product Life Cycle: Implementing circular economy principles, including product life extension, repair, and remanufacturing, can contribute to reducing waste and conserving resources. Companies can explore to collaborate with customers and suppliers to implement closed-loop systems. (Suryanto et al, 2018)

**Renewable Energy Adoption:** The integration of renewable energy sources, such as solar and wind power, can help companies achieve carbon neutrality and reduce dependence on fossil fuels for transportation and warehouse operations. (Khan & Qianli, 2017)

The sustainable logistics practices have become crucial for businesses operating in the FMCG sector, with a particular focus on reducing the environmental impact. Crossdocking methods have emerged as an effective strategy to achieve sustainability goals by reducing transportation distances, minimizing energy consumption, and optimizing resource utilization. (Sharma et al, 2017)

Moreover, initiatives, regulations, and best practices further promote sustainable logistics by encouraging collaboration, efficient route planning, reverse logistics, and the adoption of green technologies. By embracing these practices, companies can not only mitigate their carbon footprint but also gain a competitive advantage and meet the growing consumer demand for environmentally responsible products and services. (Zhao et al, 2017)

# 3.7 Case Study

The fast-moving consumer goods (FMCG) sector faces intense competition and requires streamlined operations to meet customer demands efficiently. In recent years, cross-docking has emerged as a prominent strategy for enhancing operational efficiency in FMCG supply chains. Cross-docking involves the direct transfer of goods from inbound to outbound transportation without the need for long-term storage. This literature review aims to analyze case studies and best practices from the FMCG sector where cross-docking has been successfully implemented. By highlighting key findings, lessons learned, and success factors, this review provides insights into the benefits and challenges associated with cross-docking implementation in FMCG supply chains. (Anupama et al, 2022)

# **Cross-Docking: A Brief Overview:**

Before delving into the case studies and best practices, it is essential to understand the concept of cross-docking and its potential benefits. Cross-docking involves the consolidation of inbound shipments from suppliers and immediate distribution to outbound vehicles heading towards the end customers. This strategy eliminates the need for storage and reduces handling and inventory costs. Additionally, cross-docking enables faster order fulfillment, improves product freshness, and reduces delivery lead times. (Akkerman et al, 2022)

### **Case Study 1: ITC Limited's Cross-Docking Implementation:**

ITC Limited, a leading FMCG company, successfully implemented cross-docking to improve operational efficiency. The company established a centralized cross-docking facility strategically located near major suppliers and distribution centers. By analyzing their case, several key findings emerge:

Improved Order Fulfillment: Cross-docking reduced order processing time, enabling ITC Limited to fulfill customer orders more rapidly. This improvement resulted in enhanced customer satisfaction and increased market competitiveness.

Cost Reduction: The implementation of cross-docking significantly reduced storage costs and inventory holding expenses. With reduced storage requirements, ITC Limited was able to allocate resources more efficiently, leading to overall cost savings.

Supply Chain Collaboration: ITC Limited fostered close collaboration with suppliers and retailers to ensure smooth cross-docking operations. Effective communication and coordination among supply chain partners were crucial in achieving success.

Technology Integration: ITC Limited employed advanced warehouse management systems (WMS) and transportation management systems (TMS) to track and manage goods throughout the cross-docking process. The integration of technology played a vital role in optimizing operations and enhancing visibility across the supply chain.

### **Case Study 2: Future Retail Limited's Cross-Docking Success:**

Future Retail Limited, operating a vast network of stores, successfully implemented cross-docking to streamline their supply chain operations. Their case study reveals the following key lessons learned:

Network Design Optimization: Future Retail Limited conducted an extensive analysis of their supply chain network to identify optimal locations for cross-docking facilities. The strategic placement of these facilities allowed for efficient goods consolidation and distribution.

Standardized Processes: To ensure smooth cross-docking operations, Future Retail Limited implemented standardized processes and procedures across their entire supply chain network. This standardization helped eliminate bottlenecks and improved overall efficiency.

Staff Training and Engagement: The successful implementation of cross-docking relied on well-trained staff who understood the importance of their role in the process. Future Retail Limited invested in comprehensive training programs to equip their employees with the necessary skills and knowledge.

Continuous Improvement: Future Retail Limited embraced a culture of continuous improvement, regularly monitoring performance metrics and seeking opportunities for optimization. This commitment to continuous improvement allowed them to fine-tune their cross-docking operations and maintain a competitive edge.

### **Success Factors in Cross-Docking Implementation:**

Based on the case studies and best practices analyzed, several success factors in cross-docking implementation in the FMCG sector emerge:

Strategic Network Design: An optimal network design with well-placed cross-docking facilities is crucial for efficient goods consolidation and distribution.

Effective Collaboration: Close collaboration and coordination among supply chain partners, including suppliers, retailers, and logistics service providers, are essential for successful cross-docking implementation. (Serrano et al, 2021)

Technology Integration: Leveraging advanced technologies, such as WMS and TMS, enables real-time tracking, improves visibility, and enhances operational efficiency.

Standardized Processes: Implementing standardized processes and procedures ensures consistency and minimizes errors, leading to smoother cross-docking operations. (Torbali & Alpan, 2022)

Staff Training and Engagement: Investing in comprehensive training programs and fostering employee engagement helps create a knowledgeable and motivated workforce.

Continuous Improvement: Embracing a culture of continuous improvement allows for the identification of optimization opportunities and the ability to adapt to evolving market conditions. Regular monitoring of performance metrics, feedback loops, and data analysis can help identify areas for improvement and enhance cross-docking operations further.

Supplier Collaboration: Close collaboration with suppliers is crucial for cross-docking success. By aligning their processes and schedules with suppliers, FMCG companies can ensure timely and accurate deliveries, reducing lead times and inventory levels. (Tirkolaee et al, 2020)

Flexibility and Scalability: Cross-docking operations should be designed with scalability and flexibility in mind. As business needs change, the ability to adjust the capacity of cross-docking facilities, accommodate varying shipment sizes, and adapt to fluctuations in demand is vital for sustaining operational efficiency.

Risk Mitigation Strategies: Effective risk management strategies are essential for cross-docking implementation. Potential risks, such as supplier delays, transportation disruptions, or quality control issues, should be identified and addressed proactively to minimize their impact on operations. (Resat et al, 2021)

#### **Best Practices in Cross-Docking Implementation:**

Drawing from the case studies and success factors, the following best practices can be identified for successful cross-docking implementation in the FMCG sector:

Thorough Planning: A well-designed implementation plan that considers network design, facility locations, transportation routes, and collaboration agreements with suppliers and retailers is crucial for smooth cross-docking operations. (Corsten et al, 2020)

Clear Communication: Effective communication and information sharing among all supply chain stakeholders play a pivotal role in ensuring the timely and accurate flow of goods through the cross-docking process. Utilizing technology platforms, such as electronic data interchange (EDI) or cloud-based systems, can facilitate seamless communication.

Performance Monitoring: Establishing key performance indicators (KPIs) and regularly monitoring performance against these metrics is vital for measuring the effectiveness of cross-docking operations. This data-driven approach allows for identifying areas of improvement and making informed decisions. (Aqlan & Ashour, 2020)

Training and Education: Providing comprehensive training programs and continuous education to employees involved in cross-docking operations can enhance their skills and knowledge. This, in turn, improves efficiency, reduces errors, and ensures smooth process execution. (Nogueira et al, 2020)

Collaboration with Technology Providers: Engaging with technology providers who specialize in supply chain management systems can assist FMCG companies in implementing appropriate software solutions tailored to their cross-docking needs. Such systems can automate processes, improve visibility, and optimize resource allocation.

Performance-Based Partnerships: Establishing performance-based partnerships with logistics service providers can align incentives and promote the continuous improvement of cross-docking operations. These partnerships can include shared risk-sharing models, performance-based contracts, and mutually beneficial goals. (Nurprihatin et al, 2021)

Continuous Evaluation and Adaptation: Cross-docking implementation should not be seen as a one-time project. Regular evaluation, analysis, and adjustment of processes based on changing market dynamics, customer demands, and technological advancements are crucial to maintaining and improving operational efficiency. (Battarra et al, 2022)

Cross-docking implementation in the FMCG sector has proven to be an effective strategy for enhancing operational efficiency, reducing costs, and improving customer satisfaction. Through the analysis of case studies and best practices, it is evident that strategic network design, effective collaboration, technology integration, standardized processes, staff training, continuous improvement, and risk mitigation are key success factors.

By adopting these practices, FMCG companies can optimize their cross-docking operations and gain a competitive edge in the dynamic market. Implementing cross-docking requires careful planning, clear communication, performance monitoring, and collaboration with technology providers and logistics partners. Continuous evaluation and

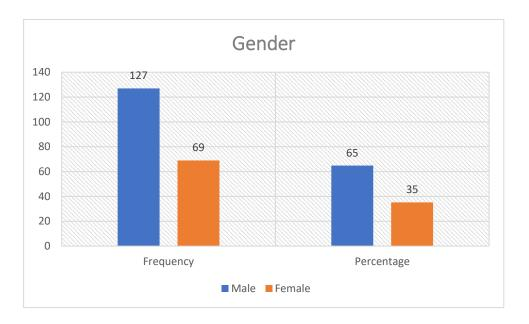
adaptation ensure the sustainability and long-term success of cross-docking implementation in the FMCG sector. (Mishra, 2021)

# 4. Practical Part

A survey was conducted among the employees of the FMCG sector, involving the distribution of 210 questionnaires. Among the distributed questionnaires, 196 were successfully collected from the respondents, while 14 were not retrieved. The response rate amounted to 93 percent, indicating a significant portion of the respondents' viewpoints were captured. This signifies a commendable response rate.

# 4.1 Demographic Analysis

#### Gender



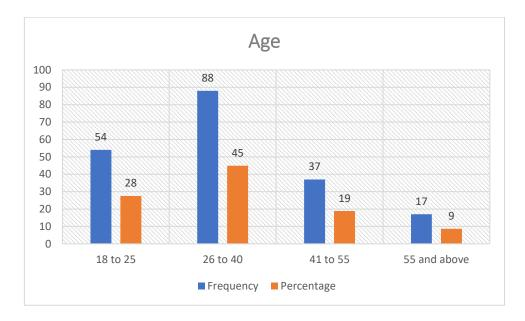
Graph 1 Gender

Source: Based on primary data analysed by authors

In the research study on the optimization of logistic cross-docking methods in operational efficiency for the FMCG sector, a total of 196 participants from various levels of employment, including senior, junior, and management staff, were involved. The table above presents the distribution of respondents based on their gender. Out of the total participants, 127 were male, accounting for 65% of the sample. On the other hand, 69 participants were female, representing 35% of the sample.

It is evident that the majority of respondents were male, comprising a significant proportion of the overall participant pool. This gender distribution highlights the need for considering gender-related factors and perspectives while analysing and drawing conclusions from the research findings. By understanding the gender dynamics within the study, researchers can explore potential variations and implications of the optimization of logistic cross-docking methods in the FMCG sector across different genders, enabling a more comprehensive analysis of the research results.

Age



Graph 2 Age

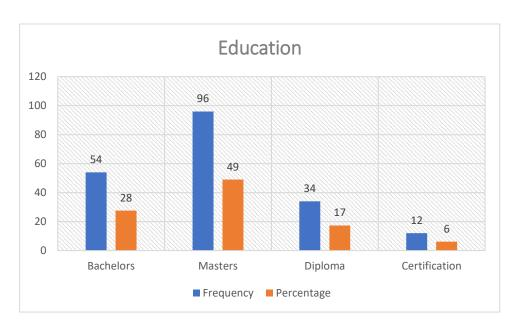
Source: Based on primary data analyzed by authors

In the research study on the optimization of logistic cross-docking methods in operational efficiency for the FMCG sector, the age distribution of the 196 participants was analysed. The table above presents the frequencies and percentages of respondents in different age groups. Among the participants, 54 individuals fell within the age range of 18 to 25, accounting for 28% of the sample. The largest age group was 26 to 40, consisting of 88 participants and representing 45% of the sample. The age range of 41 to 55 included 37 respondents, making up 19% of the sample. Lastly, the age group of 55 and above comprised 17 participants, constituting 9% of the sample.

This age distribution reveals a diverse range of participants in terms of their age, indicating representation across different stages of professional experience and career levels. By considering the age composition, researchers can potentially uncover variations in perspectives, attitudes, and experiences related to the optimization of logistic cross-docking methods in the FMCG sector. It allows for a comprehensive analysis of how age

may influence the operational efficiency of cross-docking methods, ultimately contributing to a more nuanced understanding of the research findings.

#### **Education**



Graph 3 Education

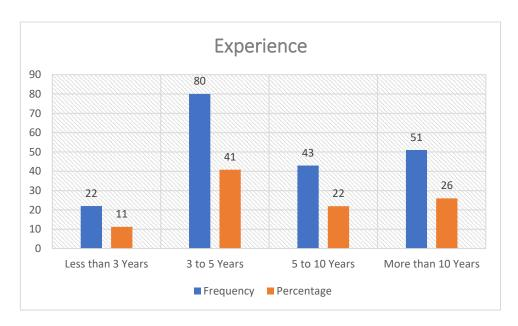
Source: Based on primary data analyzed by authors

In the research study on the optimization of logistic cross-docking methods in operational efficiency for the FMCG sector, the education level of the 196 participants was examined. The table above presents the frequencies and percentages of respondents based on their education. Among the participants, 54 individuals held a Bachelor's degree, representing 28% of the sample. The majority of participants, 96 individuals, possessed a Master's degree, accounting for 49% of the sample. The education level of Diploma was reported by 34 respondents, comprising 17% of the sample. Lastly, 12 participants had a Certification, making up 6% of the sample.

This education distribution demonstrates a diverse educational background among the participants, indicating a mix of academic qualifications and professional development. By considering the education level of the participants, researchers can gain insights into the potential relationship between educational qualifications and the optimization of logistic cross-docking methods in the FMCG sector. It allows for a comprehensive analysis of how different levels of education may contribute to operational efficiency and the implementation of cross-docking methods within the industry. Understanding the

educational background of the participants provides valuable context for interpreting and drawing conclusions from the research findings.

### **Experience**



Graph 4 Experience

Source: Based on primary data analyzed by authors

In the research study on the optimization of logistic cross-docking methods in operational efficiency for the FMCG sector, the level of experience of the 196 participants was examined. The table above presents the frequencies and percentages of respondents based on their experience. Among the participants, 22 individuals had less than 3 years of experience, accounting for 11% of the sample. The majority of participants, 80 individuals, had 3 to 5 years of experience, representing 41% of the sample. The experience range of 5 to 10 years was reported by 43 respondents, comprising 22% of the sample. Lastly, 51 participants had more than 10 years of experience, making up 26% of the sample.

This experience distribution indicates a varied level of professional experience among the participants, highlighting the inclusion of individuals with different levels of expertise and knowledge in the FMCG sector. By considering the participants' experience, researchers can explore potential differences and perspectives related to the optimization of logistic cross-docking methods. This allows for a comprehensive analysis of how varying levels of experience may influence operational efficiency and the implementation of cross-docking methods in the industry. Understanding the experience level of the participants

provides valuable insights into the potential impact of experience on the research findings and recommendations.

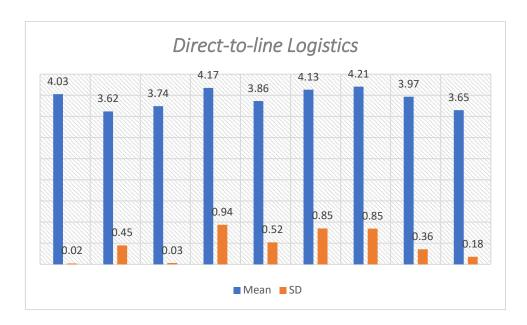
# 4.2 Descriptive Analysis

# **Direct-to-line Logistics**

| Direct-to-Line Logistics  | Mean | SD   | Rank |
|---|------|------|------|
| Global inventory control policies in place                                  | 4.03 | 0.02 | 4    |
| Warehouse management prevents production stock-<br>outs                     | 3.62 | 0.45 | 9    |
| Timely raw material arrival at warehouse                                    | 3.74 | 0.03 | 7    |
| Coordinated inventory administration improves productivity, reduces defects | 4.17 | 0.94 | 2    |
| Low inventory handling costs boost production capacity                      | 3.86 | 0.52 | 6    |
| Insufficient resources hinder direct-to-line logistics                      | 4.13 | 0.85 | 3    |
| Efficient goods movement reduces direct costs                               | 4.21 | 0.85 | 1    |
| Effective inventory control cuts overhead costs                             | 3.97 | 0.36 | 5    |
| Modern transportation management reduces accident risks                     | 3.65 | 0.18 | 8    |

Table 1 Direct-to-line Logistics

Source: Based on primary data analyzed by authors



Graph 5 Direct-to-line Logistics

Source: Based on primary data analyzed by authors

In the research study on the optimization of logistic cross-docking methods in operational efficiency for the FMCG sector, the mean, standard deviation, and rank of research items related to Direct-to-Line Logistics were analysed. The table above presents these measures for each research item.

Among the research items, "Efficient goods movement reduces direct costs" had the highest mean score of 4.21, indicating that participants generally agreed with the statement. This research item ranked first in terms of its mean score, suggesting that efficient goods movement is perceived as a crucial factor in optimizing logistic cross-docking methods.

The research item "Coordinated inventory administration improves productivity, reduces defects" received a mean score of 4.17, ranking it second. This indicates that participants recognized the value of coordinated inventory administration in enhancing productivity and reducing defects in the FMCG sector.

"Insufficient resources hinder direct-to-line logistics" obtained a mean score of 4.13, placing it in the third rank. This suggests that participants perceived a lack of resources as a hindrance to the effective implementation of direct-to-line logistics.

"Global inventory control policies in place" obtained a mean score of 4.03, placing it in the fourth rank. This indicates that participants acknowledged the importance of having global inventory control policies in place for optimizing logistic cross-docking methods.

Other research items, such as "Effective inventory control cuts overhead costs" (mean = 3.97), "Low inventory handling costs boost production capacity" (mean = 3.86), and "Timely raw material arrival at warehouse" (mean = 3.74), ranked fifth, sixth, and seventh, respectively. These research items highlight the relevance of effective inventory control, low inventory handling costs, and timely raw material arrival in optimizing logistic cross-docking methods.

The research items "Warehouse management prevents production stock-outs" (mean = 3.62) and "Modern transportation management reduces accident risks" (mean = 3.65) obtained lower mean scores, ranking eighth and ninth, respectively. These research items indicate areas that may require more attention in the context of optimizing logistic cross-docking methods.

Overall, the mean scores, standard deviations, and ranks of the research items provide insights into the perceptions and priorities of the participants regarding various aspects of Direct-to-Line Logistics. These findings can inform further analysis and decision-making in optimizing logistic cross-docking methods in the FMCG sector, helping researchers and practitioners focus on key areas of improvement and resource allocation.

### **Direct-to-customer Logistics**



Graph 6 Direct-to-customer Logistics

Source: Based on primary data analyzed by authors

| Direct-to-Customer Logistics                                  | Mean | SD   | Rank |
|---|------|------|------|
| Shorter shipment time ensures prompt customer supply          | 4.19 | 0.09 | 3    |
| Low inventory handling cost enhances customer satisfaction    | 4.29 | 0.15 | 1    |
| Inventory cost control reduces supply chain management burden | 4.10 | 0.41 | 4    |
| Inventory carrying cost impacts product pricing               | 3.42 | 0.80 | 12   |
| Efficient warehouse management reduces overhead costs         | 3.35 | 0.48 | 14   |
| Transportation cost affects goods pricing                     | 3.89 | 0.31 | 6    |
| Lower transportation cost provides competitive advantage      | 4.27 | 0.58 | 2    |
| Timely delivery gives competitive edge over rivals            | 3.50 | 0.61 | 10   |
| Inventory cost affects goods pricing                          | 3.69 | 0.13 | 9    |
| Reduced inventory cost improves service delivery              | 3.96 | 0.36 | 5    |
| Effective warehousing reduces product defects                 | 3.34 | 0.93 | 15   |
| Warehousing cost influences product pricing                   | 3.48 | 0.52 | 11   |
| Supply chain planning enhances customer satisfaction          | 3.32 | 0.62 | 16   |
| Supply chain planning improves service delivery               | 3.70 | 0.21 | 8    |
| Timely delivery boosts customer loyalty and satisfaction      | 3.79 | 0.13 | 7    |
| Timely delivery impacts sales margins                         | 3.37 | 0.26 | 13   |

Table 2 Direct-to-customer Logistics

Source: Based on primary data analyzed by authors

In the research study on the optimization of logistic cross-docking methods in operational efficiency for the FMCG sector, the mean, standard deviation, and rank of research items related to Direct-to-Customer Logistics were examined. The table above presents these measures for each research item.

Among the research items, "Low inventory handling cost enhances customer satisfaction" received the highest mean score of 4.29, indicating that participants strongly

agreed with the statement. This research item ranked first, highlighting the significance of low inventory handling costs in enhancing customer satisfaction within the FMCG sector.

The research item "Lower transportation cost provides a competitive advantage" obtained a mean score of 4.27, placing it in the second rank. This suggests that participants recognized the importance of having lower transportation costs as a means to gain a competitive edge in the market.

"Shorter shipment time ensures prompt customer supply" received a mean score of 4.19, placing it in the third rank. This indicates that participants acknowledged the importance of shorter shipment times in ensuring prompt supply to customers.

Other research items, such as "Inventory cost control reduces supply chain management burden" (mean = 4.10), "Reduced inventory cost improves service delivery" (mean = 3.96), and "Inventory cost affects goods pricing" (mean = 3.69), ranked fourth, fifth, and ninth, respectively. These research items highlight the relevance of effective inventory cost management in improving service delivery and influencing pricing decisions.

On the other hand, research items such as "Effective warehousing reduces product defects" (mean = 3.34) and "Efficient warehouse management reduces overhead costs" (mean = 3.35) obtained lower mean scores, ranking fifteenth and fourteenth, respectively. These research items suggest areas that may require more attention in terms of optimizing logistic cross-docking methods for direct-to-customer logistics.

Overall, the mean scores, standard deviations, and ranks of the research items shed light on the perceptions and priorities of the participants regarding various aspects of Direct-to-Customer Logistics. These findings can guide further analysis and decision-making in optimizing logistic cross-docking methods for the FMCG sector, enabling researchers and practitioners to focus on key areas of improvement and resource allocation.

# **Operational Efficiency**

| Operational Efficiency  | Mean | SD   | Rank |
|---|------|------|------|
| Cross-Docking logistics boost firm profitability                          | 3.46 | 0.33 | 5    |
| Direct-to-line and direct-to-customer methods enhance sales margin        | 3.88 | 0.69 | 3    |
| Direct-to-line and direct-to-customer methods improve service delivery    | 3.79 | 0.25 | 4    |
| Cross-Docking logistics enhance customer satisfaction                     | 4.11 | 0.09 | 2    |
| Direct-to-line and direct-to-customer logistics improve production volume | 4.25 | 0.29 | 1    |

Table 3 Operational Efficiency

Source: Based on primary data analyzed by authors



Graph 7 Operational Efficiency

Source: Based on primary data analyzed by authors

In the research study on the optimization of logistic cross-docking methods in operational efficiency for the FMCG sector, the mean, standard deviation, and rank of research items related to Operational Efficiency were examined. The table above presents these measures for each research item.

Among the research items, "Direct-to-line and direct-to-customer logistics improve production volume" received the highest mean score of 4.25, indicating that participants

strongly agreed with the statement. This research item ranked first, highlighting the perception that implementing direct-to-line and direct-to-customer logistics methods positively impacts production volume within the FMCG sector.

The research item "Cross-Docking logistics enhance customer satisfaction" obtained a mean score of 4.11, placing it in the second rank. This suggests that participants recognized the positive impact of cross-docking logistics on customer satisfaction.

The research item "Direct-to-line and direct-to-customer methods enhance sales margin" received a mean score of 3.88, placing it in the third rank. This indicates that participants acknowledged the potential of direct-to-line and direct-to-customer methods to improve sales margins for FMCG companies.

Other research items, such as "Direct-to-line and direct-to-customer methods improve service delivery" (mean = 3.79) and "Cross-Docking logistics boost firm profitability" (mean = 3.46), ranked fourth and fifth, respectively. These research items highlight the perception that direct-to-line and direct-to-customer methods can enhance service delivery and boost firm profitability within the FMCG sector.

Overall, the mean scores, standard deviations, and ranks of the research items provide insights into the participants' perceptions regarding the impact of different logistic cross-docking methods on operational efficiency in the FMCG sector. These findings indicate that the implementation of direct-to-line and direct-to-customer logistics methods is perceived to have positive effects on production volume, sales margins, service delivery, customer satisfaction, and firm profitability. These results can inform further analysis and decision-making in optimizing logistic cross-docking methods for improved operational efficiency in the FMCG sector, enabling researchers and practitioners to focus on key areas that contribute to the overall success and profitability of companies in the industry.

# 4.3 Hypothesis Analysis

**Hypothesis 1** 

H1: Logistic Cross-Docking has no significant impact on operational efficiency.

| Multiple R            | 0.71 |
|-----------------------|------|
| R Square              | 405  |
| Adjusted R Square     | 0.42 |
| Standard Error        | 2.91 |
| Observation           | 196  |
| Level of Significance | 0.05 |

Table 4 Hypothesis 1

Source: Based on primary data analyzed by authors

| Hypothesis | Df  | SS     | MS     | F     | Significance | Decision |
|------------|-----|--------|--------|-------|--------------|----------|
| Regression | 18  | 516.57 | 222.82 | 31.67 | 0.00         | Reject   |
| Residual   | 178 | 748.43 | 11.56  |       |              |          |
| Total      | 196 | 1265   |        |       |              |          |

Table 5 Hypothesis 1 (1)

Source: Based on primary data analyzed by authors

| Hypothesis                  | Coefficients Standard Error |      | t-value | p-value |
|-----------------------------|-----------------------------|------|---------|---------|
| Intercept                   | 1.50                        | 3.44 | 0.51    | 0.78    |
| Direct-to-line Logistic     | 0.40                        | 0.13 | 7.36    | 0.00    |
| Direct-to-customer Logistic | 0.37                        | 0.16 | 4.05    | 0.00    |

Table 6 Hypothesis 1(2)

Source: Based on primary data analyzed by authors

The hypothesis analysis table above is for H1: Logistic Cross-Docking has no significant impact on operational efficiency. This table presents the results of the regression analysis conducted to assess the relationship between logistic cross-docking and operational efficiency.

The multiple R value of 0.71 indicates a moderate positive correlation between logistic cross-docking and operational efficiency. The R square value of 0.42 suggests that 42% of the variability in operational efficiency can be explained by logistic cross-docking.

The adjusted R square value of 0.42 takes into account the number of predictors in the model and indicates the proportion of the total variance in operational efficiency that can be explained by logistic cross-docking after adjusting for other variables.

The standard error value of 2.91 represents the average amount of error in the predicted operational efficiency based on the logistic cross-docking model. In terms of hypothesis testing, the regression analysis yields a significant F-value of 31.67, indicating that the logistic cross-docking model as a whole is significant in explaining the variance in operational efficiency. Therefore, we reject the null hypothesis.

The coefficients table provides the estimates for the intercept and the predictors (direct-to-line logistic and direct-to-customer logistic). The intercept has a coefficient of 1.50, but it is not statistically significant with a p-value of 0.78.

Both direct-to-line logistic and direct-to-customer logistics have statistically significant coefficients. Direct-to-line logistic has a coefficient of 0.40 with a t-value of 7.36 and a p-value of 0.00, indicating a strong positive relationship with operational efficiency. Direct-to-customer logistic has a coefficient of 0.37 with a t-value of 4.05 and a p-value of 0.00, also indicating a significant positive relationship.

In summary, based on the hypothesis analysis, logistic cross-docking has a significant impact on operational efficiency in the FMCG sector. Both direct-to-line logistic and direct-to-customer logistic have positive effects on operational efficiency, suggesting that the optimization of these cross-docking methods can lead to improved operational efficiency in the industry.

Hypothesis 2H2: Direct-to-line logistic has no significance impact on operational efficiency.

| Variable                | Mean  | SD   | N   | R     | P    | Remarks     |
|-------------------------|-------|------|-----|-------|------|-------------|
| Operational Efficiency  | 22.48 | 3.74 | 196 | 0.502 | 0.00 | Significant |
| Direct-to-line Logistic | 41.89 | 4.67 |     |       |      |             |

Table 7 Hypothesis 2

Source: Based on primary data analyzed by authors

The hypothesis analysis table above is for H2: Direct-to-line logistic has no significant impact on operational efficiency. This table presents the descriptive statistics

and the results of the hypothesis testing conducted to assess the relationship between direct-to-line logistic and operational efficiency.

The mean operational efficiency score is 22.48, with a standard deviation of 3.74. The mean score for direct-to-line logistic is 41.89. These statistics provide an overview of the central tendency and variability of the data.

The Pearson correlation coefficient (R) between operational efficiency and direct-to-line logistic is 0.502, indicating a moderate positive correlation between the two variables. The p-value associated with this correlation coefficient is 0.00, indicating that the correlation is statistically significant. Therefore, we can reject the null hypothesis and conclude that direct-to-line logistic has a significant impact on operational efficiency in the FMCG sector.

The significant correlation between direct-to-line logistic and operational efficiency suggests that as the implementation of direct-to-line logistic methods increases, there is a tendency for operational efficiency to improve. This finding implies that optimizing and enhancing the direct-to-line logistic processes in the FMCG sector can lead to improved operational efficiency.

Overall, the hypothesis analysis supports the idea that direct-to-line logistic has a significant impact on operational efficiency in the FMCG sector. The positive correlation observed between these variables indicates the potential benefits of implementing and optimizing direct-to-line logistic methods in order to achieve greater operational efficiency within FMCG companies.

Hypothesis 3

H3: Direct-to-customer logistic has no significance impact on operational efficiency.

| Variable                    | Mean  | SD   | N   | R     | P    | Remarks     |
|-----------------------------|-------|------|-----|-------|------|-------------|
| Operational Efficiency      | 27.89 | 4.69 | 196 | 0.542 | 0.00 | Significant |
| Direct-to-customer Logistic | 64.52 | 6.33 |     |       |      |             |

Table 8 Hypothesis 3

Source: Based on primary data analyzed by authors

The hypothesis analysis table above is for H3: Direct-to-customer logistic has no significant impact on operational efficiency. This table presents the descriptive statistics

and the results of the hypothesis testing conducted to assess the relationship between direct-to-customer logistic and operational efficiency.

The mean operational efficiency score is 27.89, with a standard deviation of 4.69. The mean score for direct-to-customer logistic is 64.52. These statistics provide an overview of the central tendency and variability of the data.

The Pearson correlation coefficient (R) between operational efficiency and direct-to-customer logistic is 0.542, indicating a moderate positive correlation between the two variables. The p-value associated with this correlation coefficient is 0.00, indicating that the correlation is statistically significant. Therefore, we can reject the null hypothesis and conclude that direct-to-customer logistic has a significant impact on operational efficiency in the FMCG sector.

The significant correlation between direct-to-customer logistic and operational efficiency suggests that as the implementation of direct-to-customer logistic methods increases, there is a tendency for operational efficiency to improve. This finding implies that optimizing and enhancing the direct-to-customer logistic processes in the FMCG sector can lead to improved operational efficiency.

Overall, the hypothesis analysis supports the idea that direct-to-customer logistic has a significant impact on operational efficiency in the FMCG sector. The positive correlation observed between these variables indicates the potential benefits of implementing and optimizing direct-to-customer logistic methods in order to achieve greater operational efficiency within FMCG companies.

# 5. Results and Discussion

# 5.1 Key Findings

The research investigated the enhancement of logistic Cross-Docking techniques in the FMCG Sector to improve operational efficiency. In order to address the research questions and achieve the study's objectives, four hypotheses were formulated. The primary aim was to identify the main factors driving Cross-Docking logistics in organizations. Survey responses indicated that transportation, inventory control, and warehousing were the key components of efficient logistic direct-to-line operations.

It was emphasized that the smooth distribution of raw materials from the source to the production facility is crucial for the company's success. This, in turn, facilitates the distribution of materials and products to various plants and end consumers. A well-functioning transportation system plays a vital role in ensuring prompt delivery and streamlined distribution. Effective inventory control ensures optimal stock levels, avoiding stock outs or overstocking. Therefore, implementing the principles of First in First out (FIFO) and Last in First out (LIFO) becomes essential for organizational growth.

Additionally, the major components of logistic direct-to-customer operations include transportation cost, warehousing cost, inventory control cost, On-Time Delivery Cost, and overall supply chain cost. Transportation cost pertains to intermediaries responsible for delivering goods from the warehouse to the desired destinations. Ensuring cost-effective transportation to wholesalers, retailers, final consumers, or other plants is crucial. Factors such as fleet size, driver experience, and accident rates need to be taken into account.

The second objective focused on optimizing logistic Cross-Docking methods to enhance operational efficiency. Regression analysis and Analysis of Variance were employed to address the objective and test the hypotheses. The study found a positive correlation between logistic Cross-Docking optimization and operational efficiency in the FMCG sector. The results indicated that the joint implementation of Logistic Cross-Docking methods positively predicted operational efficiency, both for logistic direct-to-line and logistic direct-to-customer approaches.

These findings align with previous studies that emphasized the positive impact of effective logistics management on operational efficiency. Therefore, the null hypothesis stating no significant optimization of logistic Cross-Docking method on operational efficiency was rejected, confirming the significant positive effect of logistic Cross-Docking on operational efficiency.

The third objective aimed to determine the relationship between logistic direct-toline method and operational efficiency. Pearson moment correlation technique was employed, and the findings demonstrated a strong and significant positive relationship between logistic direct-to-line method and operational efficiency.

These findings support previous studies that have also identified a positive and significant relationship between logistic direct-to-line method and firm efficiency. Therefore, the null hypothesis suggesting no significant relationship between direct-to-line logistics and operational efficiency was rejected, affirming that logistic direct-to-line method significantly impacts operational efficiency in the FMCG Sector.

The fourth objective aimed to examine the relationship between direct-to-customer logistic method and operational efficiency. Pearson moment correlation technique was used, and the findings revealed a positive and significant relationship between direct-to-customer logistic method and operational efficiency.

These findings are consistent with previous research that highlighted the positive and significant relationship between direct-to-customer logistic methods and firm financial efficiency. Furthermore, other studies on the optimization of direct-to-customer logistic management in the manufacturing sector in India also found a positive and significant relationship between direct-to-customer logistics and manufacturing firm efficiency. Therefore, the null hypothesis suggesting no significant relationship between direct-to-line logistics and operational efficiency is rejected.

However, it is important to note that some studies have indicated potential drawbacks of logistic Cross-Docking methods on operational efficiency. For example, transportation costs and delays in the supply chain or direct-to-line transport can sometimes impact the timely delivery of goods and overall organizational efficiency. Additionally, a few studies have found that in certain situations, logistic optimization for

direct-to-line operations may positively impact productivity but have a negative effect on firm efficiency.

### 5.2 Recommendations

Based on the findings, it is evident that optimizing Logistic Cross-Docking methods has a positive impact on operational efficiency. Therefore, the study proposes the following recommendations: Companies are encouraged to adopt Logistic Cross-Docking methods as a means to streamline their distribution processes and ensure efficient delivery of goods to their intended destinations.

It is crucial for companies to establish an effective transportation system that facilitates the smooth movement of finished products and provides proper warehousing facilities for storing raw materials until they are required. To avoid incurring unnecessary costs that may deter customers, companies should prioritize on-time delivery of goods and strive to meet customer expectations.

Effective inventory control measures should be implemented to maintain appropriate stock levels and prevent situations of stock outs or excessive inventory. In order to achieve effective and efficient growth, companies should consider implementing the principles of First in First out (FIFO) and Last in First out (LIFO). Embracing these principles instils trust in customers, leading to sales and customer loyalty. By following these recommendations, companies in the FMCG sector can enhance their operational efficiency, meet customer demands, and promote sustainable growth.

# 5.3 Major Contributions

The study investigated the impact of logistic Cross-Docking methods on operational efficiency. This research contributed to the existing knowledge in the following areas: While most studies have separately examined the effects of either direct-to-line logistic or direct-to-customer logistic on manufacturing company efficiency, this study uniquely combined both logistic Cross-Docking effects to evaluate their influence on operational efficiency.

Existing studies that explored the effects of direct-to-line or direct-to-customer logistics on efficiency failed to comprehensively address the key components of Cross-

Docking logistics. In contrast, this study specifically examined these components to determine their individual contributions to operational efficiency. The study focused on the FMCG sector in India, an area that has received limited attention in previous research on Cross-Docking logistics.

By addressing this research gap, the study provides valuable insights specific to the FMCG sector. By adding to the existing literature, this study concludes that optimizing Cross-Docking logistics has a positive impact on the efficiency of organizations. In summary, this study expanded the knowledge base by exploring the combined effects of Cross-Docking logistics on operational efficiency, analysing the key components of Cross-Docking, investigating the FMCG sector in India, and providing evidence of the positive relationship between Cross-Docking logistics optimization and organizational efficiency.

# **5.4** Future Scope

This study presents empirical findings regarding the impact of optimizing Logistic Cross-Docking methods on operational efficiency within the FMCG sector. While the study has contributed valuable insights, there are several areas that warrant further investigation. Firstly, future studies could expand their scope by examining multiple FMCG sectors operating within the country and conducting comparative analyses. Secondly, the current study only considered five specific direct-to-customer variables, but future research could explore additional relevant variables in this context. Finally, while the study focused on the operational efficiency of firms, future research could explore the optimization of financial efficiency within the FMCG sector. Addressing these areas would contribute to a more comprehensive understanding of the subject matter.

# 6. Conclusion

Logistics plays a crucial role in the growth and success of any manufacturing sector. In this regard, the importance of both Cross-Docking logistics cannot be overstated, as they facilitate the seamless flow of resources within an organization and ensure efficient distribution from the source to various destinations where these goods are required. The present study has thoroughly investigated the impact of logistic Cross-Docking methods on the operational efficiency of the Fast-Moving Consumer Goods (FMCG) sector.

Within the FMCG sector, the primary logistic direct-to-line methods encompass transportation, inventory control, and warehousing. These logistics practices play a pivotal role in ensuring the effective and efficient operation of organizations. The findings of this study have clearly demonstrated that these key Logistic Cross-Docking methods contribute positively to the overall efficiency of the organization, serving as significant factors that determine operational efficiency, particularly in terms of the effective distribution of goods.

The logistic direct-to-line variables such as transportation, inventory control, and warehousing exhibit a significant positive relationship with the operational efficiency of the FMCG sector. These variables are crucial in streamlining the flow of materials and resources within the company, leading to enhanced operational efficiency. The logistic direct-to-customer variables also demonstrate a positive and significant relationship with operational efficiency, emphasizing the importance of efficient logistics in meeting customer demands.

Based on the study's findings, it is clear that embracing and implementing effective Logistic Cross-Docking methods is imperative for ensuring the smooth and efficient flow of materials within the FMCG sector. The results of this research further align with both theoretical frameworks and empirical evidence from previous studies, which have consistently highlighted the significant consequences of logistic Cross-Docking methods on the efficiency of organizations operating in the manufacturing sector.

The optimization of logistic Cross-Docking methods is of utmost importance for achieving operational efficiency in the FMCG sector. The integration of efficient transportation, inventory control, and warehousing practices, along with the effective

management of direct-to-customer logistics, enables organizations to streamline their operations, meet customer demands, and maintain a competitive edge in the market.

These findings reinforce the critical role that logistics plays in the success of the FMCG sector, underscoring the need for continuous improvement and innovation in logistic processes to drive operational efficiency and maximize organizational performance. The study also sheds light on the broader implications of optimizing logistic Cross-Docking methods in the FMCG sector.

By implementing efficient logistics practices, organizations can experience several key benefits beyond just operational efficiency. One such advantage is improved profitability. When resources are effectively managed and distributed through Cross-Docking methods, the FMCG sector can minimize costs associated with inventory holding, transportation, and warehousing. This reduction in costs directly contributes to higher profitability, allowing organizations to allocate resources more strategically and invest in further growth and development.

Furthermore, optimizing logistic Cross-Docking methods can have a positive impact on customer satisfaction and loyalty. The fast-paced nature of the FMCG industry requires organizations to deliver products promptly and reliably to meet customer demands. By streamlining logistics processes, companies can ensure shorter shipment times, minimize stock outs, and enhance inventory handling. These improvements directly translate into improved customer service, increased customer satisfaction, and the establishment of long-term customer relationships.

Satisfied customers are more likely to repurchase products, recommend the brand to others, and contribute to the overall success and profitability of the organization. It is worth noting that the findings of this research have important implications for both practitioners and policymakers in the FMCG sector. Practitioners can leverage the insights gained from this study to optimize their logistic Cross-Docking methods, implement best practices, and improve operational efficiency.

This may involve investing in advanced transportation management systems, adopting inventory control measures, and enhancing warehouse management techniques. Policymakers, on the other hand, can utilize these findings to inform regulations and policies that promote and support the adoption of efficient logistics practices within the

FMCG sector. The research conducted on the optimization in the FMCG sector has revealed significant insights into the relationship between logistics and operational efficiency.

By implementing effective Cross-Docking practices, such as transportation management, inventory control, and direct-to-customer logistics, organizations can achieve improved operational efficiency, enhanced profitability, and increased customer satisfaction. These findings have practical implications for industry practitioners and policymakers alike, highlighting the importance of continuous improvement and innovation in logistic processes to drive the success and competitiveness of the FMCG sector.

# 7. References

- Ahmadi, E., Masel, D. T., Metcalf, A. Y., & Schuller, K. (2019). Inventory management of surgical supplies and sterile instruments in hospitals: a literature review. Health Systems, 8(2), 134-151.
- Ahmadizar, F., Zeynivand, M., & Arkat, J. (2015). Two-level vehicle routing with cross-docking in a three-echelon supply chain: A genetic algorithm approach. Applied Mathematical Modelling, 39(22), 7065-7081.
- Akkerman, F., Lalla-Ruiz, E., Mes, M., & Spitters, T. (2022). Cross-Docking: Current Research Versus Industry Practice and Industry 4.0 Adoption. Smart Industry—Better Management, 28, 69-104.
- Alie, A. H., Iqbal, J., Ahmed, S., & Bhat, A. A. (2019). Impact of GST on FMCG Sector in India. Research Journal of Humanities and Social Sciences, 10(1), 24-28.
- Anupama, S., Dharmajan, D., & Nair, R. (2022). Fast Moving Consumer Goods sector in India—Tending towards oligopoly?. Arab Economic and Business Journal, 14(1), 17-30.
- Aqlan, F., & Ashour, O. (2020). A simulation-optimization framework for cross-docking assignment problem. In 2016 Industrial and Systems Engineering Research Conference, ISERC 2016.
- Ardakani, A., & Fei, J. (2020). A systematic literature review on uncertainties in cross-docking operations. Modern Supply Chain Research and Applications, 2(1), 2-22.
- Azhagaiah, R., & Gejalakshmi, S. (2015). The relationship between Dividend policy and Shareholders' Wealth: Evidence from FMCG sector in India. International Journal of Management, 6(01), 314-330.
- Banerjee, M. B. (2015). Traditional vs. social media as a marketing communications tool in FMCG sector in India. Asia Pacific Journal of Research Vol: I. Issue XXI.
- Barsing, P., Daultani, Y., Vaidya, O. S., & Kumar, S. (2018). Cross-docking centre location in a supply chain network: A social network analysis approach. Global Business Review, 19(3\_suppl), S218-S234.

- Battarra, I., Accorsi, R., Lupi, G., Manzini, R., & Sirri, G. (2022). Location-allocation problem in a multi-terminal cross-dock distribution network for palletized perishables delivery. Transportation Research Procedia, 67, 172-181.
- Benrqya, Y. (2019). Costs and benefits of using cross-docking in the retail supply chain:

  A case study of an FMCG company. International Journal of Retail &

  Distribution Management.
- Benrqya, Y., Babai, M. Z., Estampe, D., & Vallespir, B. (2020). Cross-docking or traditional warehousing: what is the right distribution strategy for your product?. International Journal of Physical Distribution & Logistics Management, 50(2), 255-285.
- Bertsimas, D., Kallus, N., & Hussain, A. (2016). Inventory management in the era of big data. Production and Operations Management, 25(12), 2006-2009.
- Birim, Ş. (2016). Vehicle routing problem with cross docking: A simulated annealing approach. Procedia-Social and Behavioral Sciences, 235, 149-158.
- Buijs, P., Danhof, H. W., & Wortmann, J. H. C. (2016). Just-in-Time Retail Distribution: A Systems Perspective on Cross-Docking. Journal of Business Logistics, 37(3), 213-230.
- Chan, S. W., Tasmin, R., Aziati, A. N., Rasi, R. Z., Ismail, F. B., & Yaw, L. P. (2017). Factors influencing the effectiveness of inventory management in manufacturing SMEs. In IOP Conference Series: Materials Science and Engineering (Vol. 226, No. 1, p. 012024). IOP Publishing.
- Chen, J., Gusikhin, O., Finkenstaedt, W., & Liu, Y. N. (2019). Maintenance, repair, and operations parts inventory management in the era of industry 4.0. IFAC-PapersOnLine, 52(13), 171-176.
- Chin, T. A., Tat, H. H., & Sulaiman, Z. (2015). Green supply chain management, environmental collaboration and sustainability performance. Procedia Cirp, 26, 695-699.
- Choi, T. M., Chiu, C. H., & Chan, H. K. (2016). Risk management of logistics systems.

  Transportation Research Part E: Logistics and Transportation Review, 90, 1-6.

- Christopher, M. (2016). Logistics & supply chain management. Pearson Uk.
- Cóccola, M., Méndez, C. A., & Dondo, R. G. (2015). A branch-and-price approach to evaluate the role of cross-docking operations in consolidated supply chains. Computers & Chemical Engineering, 80, 15-29.
- Corsten, H., Becker, F., & Salewski, H. (2020). Integrating truck and workforce scheduling in a cross-dock: analysis of different workforce coordination policies. Journal of Business Economics, 90, 207-237.
- Das, C., & Jharkharia, S. (2018). Low carbon supply chain: A state-of-the-art literature review. Journal of Manufacturing Technology Management, 29(2), 398-428.
- Dillon, M., Oliveira, F., & Abbasi, B. (2017). A two-stage stochastic programming model for inventory management in the blood supply chain. International Journal of Production Economics, 187, 27-41.
- Dubey, R., Gunasekaran, A., & Papadopoulos, T. (2017). Green supply chain management: theoretical framework and further research directions. Benchmarking: An International Journal, 24(1), 184-218.
- Dulebenets, M. A. (2018). A diploid evolutionary algorithm for sustainable truck scheduling at a cross-docking facility. Sustainability, 10(5), 1333.
- Dulebenets, M. A. (2019). A Delayed Start Parallel Evolutionary Algorithm for just-in-time truck scheduling at a cross-docking facility. International Journal of Production Economics, 212, 236-258.
- Fahimnia, B., Sarkis, J., & Davarzani, H. (2015). Green supply chain management: A review and bibliometric analysis. International Journal of Production Economics, 162, 101-114.
- Fatorachian, H., & Kazemi, H. (2021). Impact of Industry 4.0 on supply chain performance. Production Planning & Control, 32(1), 63-81.
- Feng, M., Yu, W., Wang, X., Wong, C. Y., Xu, M., & Xiao, Z. (2018). Green supply chain management and financial performance: The mediating roles of operational

- and environmental performance. Business strategy and the Environment, 27(7), 811-824.
- Fernie, J., & Sparks, L. (2018). Logistics and retail management: emerging issues and new challenges in the retail supply chain. Kogan page publishers.
- Freitas, C. M., Santos, F. L., Velloso, N. S., Valente, D. S. M., & de Carvalho Pinto, F.
  D. A. (2020). Macaw palm supply chain: Evaluation of a semi-mechanized fruit harvesting system. Industrial crops and products, 151, 112444.
- Gallino, S., Moreno, A., & Stamatopoulos, I. (2017). Channel integration, sales dispersion, and inventory management. Management Science, 63(9), 2813-2831.
- Gangil, R., & Nathani, N. (2018). Determinants of dividend policy: A study of FMCG sector in India. IOSR Journal of Business and Management, 20(2), 40-46.
- GejaLakshmi, S., & Azhagaiah, R. (2015). The Impact of Dividend Policy on Shareholders' Wealth before and After Financial Melt down: Evidence from FMCG Sector in India. Financial Risk and Management Reviews, 1(1), 8-26.
- Ghadge, A., Wurtmann, H., & Seuring, S. (2020). Managing climate change risks in global supply chains: a review and research agenda. International Journal of Production Research, 58(1), 44-64.
- Grant, D. B., Wong, C. Y., & Trautrims, A. (2017). Sustainable logistics and supply chain management: principles and practices for sustainable operations and management. Kogan Page Publishers.
- Hahn, G. J. (2020). Industry 4.0: a supply chain innovation perspective. International Journal of Production Research, 58(5), 1425-1441.
- Hastig, G. M., & Sodhi, M. S. (2020). Blockchain for supply chain traceability: Business requirements and critical success factors. Production and Operations Management, 29(4), 935-954.
- Herczeg, G., Akkerman, R., & Hauschild, M. Z. (2018). Supply chain collaboration in industrial symbiosis networks. Journal of Cleaner Production, 171, 1058-1067.

- Ho, G. T., Tang, Y. M., Tsang, K. Y., Tang, V., & Chau, K. Y. (2021). A blockchain-based system to enhance aircraft parts traceability and trackability for inventory management. Expert Systems with Applications, 179, 115101.
- Inegbedion, H., Eze, S. C., Asaleye, A. J., & Lawal, A. I. (2019). Inventory management and organisational efficiency. The Journal of Social Sciences Research, 5(3), 756-763.
- Jabbour, C. J. C., & Sousa, A. B. L. (2016). Green human resource management and green supply chain management: Linking two emerging agendas. Journal of cleaner production, 112, 1824-1833.
- Jaggernath, R., & Khan, Z. (2015). Green supply chain management. World Journal of Entrepreneurship, Management and Sustainable Development, 11(1), 37-47.
- Kang, S., & Moon, T. (2016). Supply chain integration and collaboration for improving supply chain performance: A dynamic capability theory perspective. In 2016 49th Hawaii International Conference on System Sciences (HICSS) (pp. 307-316). IEEE.
- Kellar, G. M., Polak, G. G., & Zhang, X. (2016). Synchronization, cross-docking, and decoupling in supply chain networks. International Journal of Production Research, 54(9), 2585-2599.
- Khan, M. A. (2017). To Evaluate the Role of CSR (Corporate Social Responsibility) Programs on the Buying Behavior of Consumers of FMCG Sector Companies in Lucknow. Amity Global Business Review, 12(2).
- Khan, S. A. R., & Qianli, D. (2017). Impact of green supply chain management practices on firms' performance: an empirical study from the perspective of Pakistan. Environmental Science and Pollution Research, 24, 16829-16844.
- Kiani, R., Goh, M., Kiani Mavi, N., Jie, F., Brown, K., Biermann, S., & A. Khanfar, A. (2020). Cross-docking: A systematic literature review. Sustainability, 12(11), 4789.

- Krishnan, R., Agarwal, R., Bajada, C., & Arshinder, K. (2020). Redesigning a food supply chain for environmental sustainability—An analysis of resource use and recovery. Journal of cleaner production, 242, 118374.
- Lamba, K., & Singh, S. P. (2017). Big data in operations and supply chain management: current trends and future perspectives. Production Planning & Control, 28(11-12), 877-890.
- Langley, C. J., Novack, R. A., Gibson, B., & Coyle, J. J. (2020). Supply chain management: a logistics perspective. Cengage Learning.
- Langley, C. J., Novack, R. A., Gibson, B., & Coyle, J. J. (2020). Supply chain management: a logistics perspective. Cengage Learning.
- Lim, M. K., Li, Y., Wang, C., & Tseng, M. L. (2021). A literature review of blockchain technology applications in supply chains: A comprehensive analysis of themes, methodologies and industries. Computers & Industrial Engineering, 154, 107133.
- Litke, A., Anagnostopoulos, D., & Varvarigou, T. (2019). Blockchains for supply chain management: Architectural elements and challenges towards a global scale deployment. Logistics, 3(1), 5.
- Liu, K. P., & Chiu, W. (2021). Supply Chain 4.0: the impact of supply chain digitalization and integration on firm performance. Asian Journal of Business Ethics, 10(2), 371-389.
- Mahajan, Y. (2020). Impact of Coronavirus pandemic on fast moving consumer goods (FMCG) sector in India. Journal of Xi'an University of Architecture & Technology, 12.
- Malviya, R. K., & Kant, R. (2015). Green supply chain management (GSCM): a structured literature review and research implications. Benchmarking: An international journal.
- Mamani, H., Nassiri, S., & Wagner, M. R. (2017). Closed-form solutions for robust inventory management. Management Science, 63(5), 1625-1643.

- Mangan, J., & Lalwani, C. (2016). Global logistics and supply chain management. John Wiley & Sons.
- Marklund, J., & Berling, P. (2017). Green inventory management. Sustainable supply chains: a research-based textbook on operations and strategy, 189-218.
- Masudin, I., Kamara, M. S., Zulfikarijah, F., & Dewi, S. K. (2018). Impact of inventory management and procurement practices on organization's performance. Singaporean Journal of Business Economics and Management Studies (SJBEM), 6(3), 32-39.
- Min, S., Zacharia, Z. G., & Smith, C. D. (2019). Defining supply chain management: in the past, present, and future. Journal of business logistics, 40(1), 44-55.
- Mishra, J. (2021). Holistic approach of optimising cross-docking in supply chain. International Journal of Process Management and Benchmarking, 11(3), 332-366.
- Mohtashami, A., Tavana, M., Santos-Arteaga, F. J., & Fallahian-Najafabadi, A. (2015). A novel multi-objective meta-heuristic model for solving cross-docking scheduling problems. Applied Soft Computing, 31, 30-47.
- Muchaendepi, W., Mbohwa, C., Hamandishe, T., & Kanyepe, J. (2019). Inventory management and performance of SMEs in the manufacturing sector of Harare. Procedia Manufacturing, 33, 454-461.
- Naik, R. H., & Sudina, T. A. (2017). A Study on Perspective Impact of GST on FMCG Sector in India. Retrieved from International Journal of Research in Business Studies ISSN, 2455-2992.
- Nogueira, T. H., Coutinho, F. P., Ribeiro, R. P., & Ravetti, M. G. (2020). Parallel-machine scheduling methodology for a multi-dock truck sequencing problem in a cross-docking center. Computers & Industrial Engineering, 143, 106391.
- Nurprihatin, F., Rembulan, G. D., Christianto, K., & Hartono, H. (2021). Decision support system for truck scheduling in logistic network through cross-docking strategy. In Journal of Physics: Conference Series (Vol. 1811, No. 1, p. 012009). IOP Publishing.

- Nurprihatin, F., Rembulan, G. D., Christianto, K., & Hartono, H. (2021). Decision support system for truck scheduling in logistic network through cross-docking strategy. In Journal of Physics: Conference Series (Vol. 1811, No. 1, p. 012009). IOP Publishing.
- Oliveira, U. R., Espindola, L. S., da Silva, I. R., da Silva, I. N., & Rocha, H. M. (2018). A systematic literature review on green supply chain management: Research implications and future perspectives. Journal of cleaner production, 187, 537-561.
- Oluwaseyi, J. A., Onifade, M. K., & Odeyinka, O. F. (2017). Evaluation of the role of inventory management in logistics chain of an organisation. LOGI–Scientific Journal on Transport and Logistics, 8(2), 1-11.
- Panigrahi, R. R., Jena, D., Tandon, D., Meher, J. R., Mishra, P. C., & Sahoo, A. (2021). Inventory management and performance of manufacturing firms. International Journal of Value Chain Management, 12(2), 149-170.
- Pasi, B. N., Mahajan, S. K., & Rane, S. B. (2020). Smart supply chain management: a perspective of industry 4.0. Supply Chain Management, 29(5), 3016-3030.
- Perez, H. D., Hubbs, C. D., Li, C., & Grossmann, I. E. (2021). Algorithmic approaches to inventory management optimization. Processes, 9(1), 102.
- Pinto, P., Hawaldar, I. T., Kemmunje, G., Rohith, B., Spulbar, C. M., Birau, F. R., & Stanciu, C. (2022). The impact of risk anomalies on the pharmaceutical sector of the Indian stock market: A comparative analysis between pharmaceutical, FMCG and IT companies. Revista de Chimie.
- Plinere, D., & Borisov, A. (2015). Case study on inventory management improvement. Information Technology and Management Science, 18(1), 91-96.
- Prashar, A. (2022). Supply chain sustainability drivers for fast-moving consumer goods (FMCG) sector: an Indian perspective. International Journal of Productivity and Performance Management.
- Priniotakis, G., & Argyropoulos, P. (2018, December). Inventory management concepts and techniques. In IOP conference series: Materials Science and Engineering (Vol. 459, No. 1, p. 012060). IOP Publishing.

- Quarshie, A. M., Salmi, A., & Leuschner, R. (2016). Sustainability and corporate social responsibility in supply chains: The state of research in supply chain management and business ethics journals. Journal of Purchasing and Supply Management, 22(2), 82-97.
- Radasanu, A. C. (2016). Inventory management, service level and safety stock. Journal of Public Administration, Finance and Law, (09), 145-153.
- Rahmandoust, A., & Soltani, R. (2019). Designing a location-routing model for cross docking in green supply chain. Uncertain Supply Chain Management, 7(1), 1-16.
- Rejeb, A., Keogh, J. G., & Rejeb, K. (2022). Big data in the food supply chain: a literature review. Journal of Data, Information and Management, 4(1), 33-47.
- Rejeb, A., Keogh, J. G., & Treiblmaier, H. (2019). Leveraging the internet of things and blockchain technology in supply chain management. Future Internet, 11(7), 161.
- Resat, H. G., Berten, P., Kilek, Z., & Kalay, M. B. (2021). Design and development of robust optimization model for sustainable cross-docking systems: A case study in electrical devices manufacturing company. Sustainable Packaging, 203-224.
- Rezaei, S., & Kheirkhah, A. (2017). Applying forward and reverse cross-docking in a multi-product integrated supply chain network. Production Engineering, 11, 495-509.
- Rezaei, S., & Kheirkhah, A. (2018). A comprehensive approach in designing a sustainable closed-loop supply chain network using cross-docking operations. Computational and Mathematical Organization Theory, 24, 51-98.
- Richey Jr, R. G., Morgan, T. R., Lindsey-Hall, K., & Adams, F. G. (2016). A global exploration of big data in the supply chain. International Journal of Physical Distribution & Logistics Management, 46(8), 710-739.
- Rodríguez, R., Alfaro-Saiz, J. J., & Carot, J. M. (2020). A dynamic supply chain BSC-based methodology to improve operations efficiency. Computers in Industry, 122, 103294.

- Saedi, S., Kundakcioglu, O. E., & Henry, A. C. (2016). Mitigating the impact of drug shortages for a healthcare facility: An inventory management approach. European Journal of Operational Research, 251(1), 107-123.
- Saqib, N., & Shah, A. M. (2022). Development of empirically-based customer-derived positioning taxonomy for FMCG sector in the Indian emerging market. Young Consumers, 23(2), 233-254.
- Sarkar, S., & Kumar, S. (2015). A behavioral experiment on inventory management with supply chain disruption. International journal of production economics, 169, 169-178.
- Sen, J., & Chaudhuri, T. (2017). A predictive analysis of the Indian FMCG sector using time series decomposition-based approach. Available at SSRN 2992051.
- Sener, A., Barut, M., Oztekin, A., Avcilar, M. Y., & Yildirim, M. B. (2019). The role of information usage in a retail supply chain: A causal data mining and analytical modeling approach. Journal of Business Research, 99, 87-104.
- Serrano, C., Delorme, X., & Dolgui, A. (2021). Cross-dock distribution and operation planning for overseas delivery consolidation: A case study in the automotive industry. CIRP Journal of Manufacturing Science and Technology, 33, 71-81.
- Sharma, V. K., Chandna, P., & Bhardwaj, A. (2017). Green supply chain management related performance indicators in agro industry: A review. Journal of cleaner production, 141, 1194-1208.
- Shen, H., Deng, Q., Lao, R., & Wu, S. (2016). A case study of inventory management in a manufacturing company in China. Nang Yan Business Journal, 5(1), 20-40.
- Shrivastava, R., Sahu, R. K., & Siddiqui, I. N. (2018). Indian ruralmarket: Opportunities and challenges. In proceedings of national conference of innovative solutions for rural development of Chhattisgarh (pp. 23-24).
- Singh, A., & Trivedi, A. (2016). Sustainable green supply chain management: trends and current practices. Competitiveness Review.

- Singh, K., & Misra, S. (2018). Theory of constraints for managing downstream supply chain in Indian FMCG sector: A literature review. Journal of Supply Chain Management Systems, 7(1), 50-66.
- Somjai, S., & Jermsittiparsert, K. (2019). Role of pressures and green supply chain management practices in enhancing the operational efficiency of firms: evidence from Thailand. International Journal of Supply Chain Management, 8(4), 437-445.
- Song, J. S., van Houtum, G. J., & Van Mieghem, J. A. (2020). Capacity and inventory management: Review, trends, and projections. Manufacturing & Service Operations Management, 22(1), 36-46.
- Suryanto, T., Haseeb, M., & Hartani, N. H. (2018). The correlates of developing green supply chain management practices: Firms level analysis in Malaysia. International Journal of Supply Chain Management, 7(5), 316.
- Teixeira, A. A., Jabbour, C. J. C., de Sousa Jabbour, A. B. L., Latan, H., & De Oliveira,
  J. H. C. (2016). Green training and green supply chain management: evidence from Brazilian firms. Journal of Cleaner Production, 116, 170-176.
- Tejesh, B. S. S., & Neeraja, S. J. A. E. J. (2018). Warehouse inventory management system using IoT and open source framework. Alexandria engineering journal, 57(4), 3817-3823.
- Thangaraja, A. (2015). The veiling part of neuromarketing in developing brand preference in FMCG sector: A conceptual study. IJARIIE-ISSN (O)-2395, 4396, 1012-1015.
- Theophilus, O., Dulebenets, M. A., Pasha, J., Lau, Y. Y., Fathollahi-Fard, A. M., & Mazaheri, A. (2021). Truck scheduling optimization at a cold-chain cross-docking terminal with product perishability considerations. Computers & Industrial Engineering, 156, 107240.
- Tirkolaee, E. B., Goli, A., Faridnia, A., Soltani, M., & Weber, G. W. (2020). Multi-objective optimization for the reliable pollution-routing problem with cross-dock

- selection using Pareto-based algorithms. Journal of Cleaner Production, 276, 122927.
- Torbali, B., & Alpan, G. (2022). A literature review on robust and real-time models for cross-docking. International Journal of Production Research, 1-30.
- Treiblmaier, H. (2019). Combining blockchain technology and the physical internet to achieve triple bottom line sustainability: a comprehensive research agenda for modern logistics and supply chain management. Logistics, 3(1), 10.
- Trivedi, J. P. (2018). Measuring the effect of consumer ethnocentrism and consumer beliefs for herbal products on brand loyalty: a study of Indian FMCG sector. International Journal of Indian Culture and Business Management, 16(3), 323-338.
- Tsai, S. C., & Chen, S. T. (2017). A simulation-based multi-objective optimization framework: A case study on inventory management. Omega, 70, 148-159.
- Tseng, M. L., Islam, M. S., Karia, N., Fauzi, F. A., & Afrin, S. (2019). A literature review on green supply chain management: Trends and future challenges. Resources, Conservation and Recycling, 141, 145-162.
- Tumpa, T. J., Ali, S. M., Rahman, M. H., Paul, S. K., Chowdhury, P., & Khan, S. A. R. (2019). Barriers to green supply chain management: An emerging economy context. Journal of Cleaner Production, 236, 117617.
- Vanalle, R. M., Ganga, G. M. D., Godinho Filho, M., & Lucato, W. C. (2017). Green supply chain management: An investigation of pressures, practices, and performance within the Brazilian automotive supply chain. Journal of cleaner production, 151, 250-259.
- Vincent, F. Y., Jewpanya, P., & Redi, A. P. (2016). Open vehicle routing problem with cross-docking. Computers & Industrial Engineering, 94, 6-17.
- Wanganoo, L., & Shukla, V. K. (2020). Real-time data monitoring in cold supply chain through NB-IoT. In 2020 11th International Conference on Computing, Communication and Networking Technologies (ICCCNT) (pp. 1-6). IEEE.

- Waters, D. (2019). Supply chain management: An introduction to logistics. Bloomsbury Publishing.
- Wu, L., Yue, X., Jin, A., & Yen, D. C. (2016). Smart supply chain management: a review and implications for future research. The International Journal of Logistics Management.
- Yildiz, S., & Sezen, B. (2019). Effects of green supply chain management practices on sustainability performance. Journal of Manufacturing Technology Management, 30(1), 98-121.
- Younis, H., Sundarakani, B., & Vel, P. (2016). The impact of implementing green supply chain management practices on corporate performance. Competitiveness Review.
- Yu, Y., Wang, X., Zhong, R. Y., & Huang, G. Q. (2016). E-commerce logistics in supply chain management: Practice perspective. Procedia Cirp, 52, 179-185.
- Zhang, Q., Tang, W., & Zhang, J. (2016). Green supply chain performance with cost learning and operational inefficiency effects. Journal of Cleaner Production, 112, 3267-3284.
- Zhao, R., Liu, Y., Zhang, N., & Huang, T. (2017). An optimization model for green supply chain management by using a big data analytic approach. Journal of Cleaner Production, 142, 1085-1097.

# **List of Tables & Graphs**

## **List of Tables**

| Table 1 Direct-to-line Logistics     | 42 |
|--------------------------------------|----|
| Table 2 Direct-to-customer Logistics | 45 |
| Table 3 Operational Efficiency       | 47 |
|                                      |    |
| Table 5 Hypothesis 1 (1)             |    |
| Table 6 Hypothesis 1(2)              | 49 |
| Table 7 Hypothesis 2                 | 50 |
| Table 8 Hypothesis 3                 |    |
| List of Graphs  Graph 1 Gender       | 38 |
| Graph 2 Age                          |    |
| Graph 3 Education                    |    |
| Graph 4 Experience                   |    |
| Graph 5 Direct-to-line Logistics     |    |
| Graph 6 Direct-to-customer Logistics | 44 |
| Graph 7 Operational Efficiency       | 47 |

### **Appendix**

Name -

Gender - (A) Male (B) Female

Age - (A) 18 to 25 (B) 26 to 40 (C) 41 to 55 (D) 55 and above

Education - (A) Bachelors (B) Masters (C) Diploma (D) Certification

Experience - (A) Less than 3 Years (B) 3 to 5 Years (C) 5 to 10 Years (D) More than 10 Years

[1 - Strongly Disagree, 2 - Disagree, 3 - Neutral, 4 - Agree, 5 - Strongly Agree]

#### **Direct-to-Line Logistics**

- 1. The inventory control policies align with global standards.
- 2. The implementation of warehouse management has mitigated the risk of stock shortages during production.
- 3. Raw materials are delivered to the warehouse promptly.
- 4. The efficient coordination and meticulous administration of inventory have enhanced productivity and decreased product defects.
- 5. Optimized inventory handling costs contribute to improved production capacity.
- 6. Insufficient resources have impeded the implementation of direct-to-line logistics practices.
- 7. The efficient movement of goods to their designated storage locations aids in cost reduction.
- 8. Effective inventory control contributes to overhead cost reduction.
- 9. The adoption of modern transportation management techniques has effectively minimized the risk of accidents.

#### **Direct-to-Customer Logistics**

- 1. Quicker shipment times ensure the immediate supply of finished goods to customers.
- 2. Enhanced customer satisfaction is achieved through reduced inventory handling costs.
- 3. Controlling inventory costs contributes to overall supply chain management efficiency in the company.
- 4. The price of goods is influenced by inventory carrying costs.
- 5. Lower warehouse management costs have aided the organization in minimizing overhead expenses.
- 6. The prices of goods are affected by transportation costs.
- 7. The company gains a competitive advantage over rivals through lower transportation costs.
- 8. Punctual delivery gives the company a competitive edge over competitors.
- 9. The price of goods is influenced by the current inventory costs.
- 10. Reduced inventory costs enhance the efficiency of goods delivery to customers.
- 11. Implementing effective warehousing tactics and methods helps reduce the occurrence of product defects.
- 12. The cost of goods produced is impacted by warehousing expenses incurred.
- 13. Effective supply chain planning leads to increased customer satisfaction.
- 14. Supply chain planning enhances product service delivery.
- 15. Timely delivery of goods results in high levels of customer loyalty and satisfaction.
- 16. On-time delivery has a direct impact on the company's sales margins.

#### **Operational Efficiency**

- 1. The implementation of Cross-Docking logistics has positively impacted the firm's profitability.
- 2. The adoption of direct-to-line and direct-to-customer logistic methods has enhanced the organization's sales margin.
- 3. The effectiveness of the firm's service delivery has been upgraded through the implementation of direct-to-line and direct-to-customer logistic methods.
- 4. Customer satisfaction regarding the firm's products has been significantly improved through Cross-Docking logistics.
- 5. The organization's volume of production has improved through effective stock taking facilitated by direct-to-line and direct-to-customer logistics methods.